

SunLine Transit Agency April 26, 2023 9:40 a.m. – 10:20 a.m.

AGENDA

FINANCE/AUDIT COMMITTEE

Wellness Room 32-505 Harry Oliver Trail Thousand Palms, CA 92276

NOTICE TO THE PUBLIC

SunLine has discontinued its COVID-19 Emergency Declaration and has returned its Board and Board Committee meetings to live and in-person attendance at the location noted above. These meetings are no longer available for viewing, attendance, or comment by two-way audiovisual platform, two-way telephonic service, webcasting, or streaming video broadcast. SunLine may prepare audio or video recordings of Board meetings. In accordance with the Brown Act and California Public Records Act, these recordings are subject to public inspection for a period for thirty (30) days after the meeting.

In compliance with the Brown Act, agenda materials distributed 72 hours or less prior to the meeting, which are public records relating to open session agenda items, will be available for inspection by members of the public prior to or at the meeting at SunLine Transit Agency's Administration Building, 32505 Harry Oliver Trail, Thousand Palms, CA 92276 and on the Agency's website, www.sunline.org.

In compliance with the Americans with Disabilities Act, Government Code Section 54954.2, and the Federal Transit Administration Title VI, please contact the Clerk of the Board at (760) 343-3456 if special assistance is needed to participate in a Board meeting, including accessibility and translation services. Notification of at least 72 hours prior to the meeting time will assist staff in assuring reasonable arrangements can be made to provide assistance at the meeting.

RECOMMENDATION

<u>ITEM</u>

- 1. CALL TO ORDER
- 2. FLAG SALUTE
- 3. ROLL CALL
- 4. **PRESENTATIONS**

SUNLINE TRANSIT AGENCY FINANCE/AUDIT COMMITTEE **REGULAR MEETING APRIL 26, 2023**

ITEM

9.

10.

5. **FINALIZATION OF AGENDA**

6. PUBLIC COMMENTS

NON AGENDA ITEMS

Members of the public may address the Committee regarding any item within the subject matter jurisdiction of the Committee; however, no action may be taken on off-agenda items unless authorized. Comments shall be limited to matters not listed on the agenda. Members of the public may comment on any matter listed on the agenda at the time that the Board considers that matter. Comments may be limited to 3 minutes in length.

7. **COMMITTEE MEMBER COMMENTS**

8. **CONSENT CALENDAR**

All items on the Consent Calendar will be approved by one motion, and there will be no discussion of individual items unless a Board Member requests a specific item be pulled from the calendar for separate discussion. The public may comment on any item.

 8a) Checks \$1,000 and Over Report for February 2023 8b) Credit Card Statement for February 2023 8c) Monthly Budget Variance Report for February 2023 8d) Contracts Signed in Excess of \$25,000 for March 	(PAGE 4-8) (PAGE 9-17) (PAGE 18-22) (PAGE 23-24)
2023 8e) Union & Non-Union Pension Investment Asset Summary February 2023	(PAGE 25-36)
8f) Ridership Report for March 2023	(PAGE 37-40)
8g) SunDial Operational Notes for March 2023	(PAGE 41-43)
8h) Metrics for March 2023	(PAGE 44-66)
8i) Quarterly Capital Projects Update for 1st Quarter Calendar Year 2023	(PAGE 67-71)
8j) Board Member Attendance for March 2023	(PAGE 72-73)
RESOLUTION NO. 0803 TO OBTAIN LOW CARBON TRANSIT OPERATIONS PROGRAM FUNDING (Staff: Luis Garcia, Controller/Assistant Chief Financial Officer)	APPROVE (PAGE 74-78)
PAYROLL SERVICES (Staff: Luis Garcia, Controller/Assistant Chief Financial Officer)	APPROVE (PAGE 79-82)

RECOMMENDATION

RECEIVE COMMENTS

RECEIVE COMMENTS

RECEIVE & FILE

SUNLINE TRANSIT AGENCY FINANCE/AUDIT COMMITTEE REGULAR MEETING APRIL 26, 2023

<u>ITEM</u>

11. ENHANCED SECURITY GUARD SERVICES

(Staff: Vanessa Mora, Chief Safety Officer)

12. ADJOURN

RECOMMENDATION

APPROVE (PAGE 83)

SunLine Transit Agency

CONSENT CALENDAR

DATE: April 26, 2023

RECEIVE & FILE

- TO: Finance/Audit Committee Board of Directors
- RE: Checks \$1,000 and Over Report February 2023

Summary:

The Checks \$1,000 and Over Report lists all of the checks processed at the Agency with a value of over \$1,000 for a given month.

Recommendation:

Receive and file.

Vendor Filed As Name	Description	Check #	Payment Date	Payment Amount
PERMA - INSURANCE	Feb/Mar General Liability/Workers Comp Premiums	692029	02/16/2023	450,506.67
PERMA - INSURANCE	Jan General Liability/Workers Comp Premiums	691915	02/03/2023	230,131.71
IMPERIAL IRRIGATION DIST	Utilities	692078	02/23/2023	129,477.68
U.S. BANK INSTITUTIONAL TRUST-WESTERN	Pension Deposit	691975	02/09/2023	117,597.04
U.S. BANK INSTITUTIONAL TRUST-WESTERN	Pension Deposit	692109	02/23/2023	117,088.76
SO CAL GAS CO.	Utilities	692098	02/23/2023	70,904.89
PERMA - INSURANCE	Insurance-General & Auto Liability	692091	02/23/2023	61,900.00
AVAIL TECHNOLOGIES	WIP- Avail Equipment for H2 Ride Project Acct #2215	691988	02/16/2023	46,053.13
BAE SYSTEMS CONTROLS, INC.	Repair Parts-Fixed Route	692057	02/23/2023	39,080.15
IMPERIAL IRRIGATION DIST	Utilities	691951	02/09/2023	37,376.62
ATKINSON, ANDELSON, LOYA RUUD AND ROMO	Legal Services	691883	02/03/2023	31,752.00
MICHELIN NORTH AMERICA, INC.	Lease Tires Services	692019	02/16/2023	25,256.83
NFI PARTS	Inventory Repair Parts	691878	02/03/2023	24,241.57
BURKE, WILLIAMS & SORENSEN, LLP	Legal Service	691991	02/16/2023	22,352.39
WSP USA INC.	TDM & Vanpool Program	692113	02/23/2023	20,971.97
TRUGUARD SECURITY SERVICES, INC	Security Guard Services	692045	02/16/2023	18,326.27
AVAIL TECHNOLOGIES	Inventory Repair Parts	691987	02/16/2023	15,975.88
COACHELLA VALLEY TAXI	SunRide Ride Share Expenses	692081	02/23/2023	15,424.66
GLORIA G. SALAZAR	Consulting	692008	02/16/2023	14,569.65
SONSRAY FLEET SERVICES	Inventory Repair Parts	691924	02/03/2023	13,539.12
SOCALGAS	Utilities	691968	02/09/2023	13,422.73
YELLOW CAB OF THE DESERT	SunRide Ride Share Expenses	692115	02/23/2023	13,315.88
GALLAGHER BENEFIT SERVICES, INC	Consulting-General	692006	02/16/2023	12,687.50
NATSCO TRANSIT SOLUTIONS INC.	Inventory Repair Parts	691909	02/03/2023	12,532.16
PALM SPRINGS MOTORS, INC.	Inventory Repair Parts	692025	02/16/2023	12,465.77
UNUM	Group Dental & Vision Premiums	692039	02/16/2023	11,545.99
VERIZON WIRELESS	Wireless Telephone Service	691977	02/09/2023	11,221.15
ELDORADO NATIONAL (CALIFORNIA), INC.	Inventory Repair Parts	692000	02/16/2023	10,484.38
NFI PARTS	Inventory Repair Parts	691978	02/16/2023	10,263.19
TOWNSEND PUBLIC AFFAIRS, INC	Consulting-General	691974	02/09/2023	9,000.00
OLD GREEN HOUSE LLC	Planning Consultant	692034	02/16/2023	7,830.00
DYNAMIC BUILDING MAINTENANCE INC	Janitorial Services	691945	02/09/2023	7,734.00
CALIFORNIA HYDROGEN BUSINESS COUNCIL	Membership Renewal	691937	02/09/2023	7,500.00
TRACKIT LLC	Computer/Network Software Agreement	692044	02/16/2023	7,350.00
TRANSIT PRODUCTS & SERVICES	Inventory Repair Parts	692108	02/23/2023	7,161.50
TEC EQUIPMENT, INC.	Inventory Repair Parts	692105	02/23/2023	6,772.81
RIDECO US INC	SunRide Ride Share Expenses	692093	02/23/2023	6,665.58
YELLOW CAB OF THE DESERT	SunRide Ride Share Expenses	691928	02/03/2023	6,621.41
PRUDENTIAL OVERALL SUPPLY	Uniforms	692092	02/23/2023	6,188.72

Vendor Filed As Name DESERT SUN PUBLISHING LLC	Description Advertising	Check # 691897	Payment Date 02/03/2023	Payment Amount 6,000.00
AMALGAMATED TRANSIT UNION	Union Dues	691930	02/09/2023	5,966.36
AMALGAMATED TRANSIT UNION	Union Dues	692056	02/23/2023	5,774.84
ANDREA CARTER & ASSOCIATES	Marketing & Communication Services	691985	02/16/2023	5,770.00
OPW FUELING COMPONENTS	Inventory Repair Parts	692086	02/23/2023	5,557.22
SUN CHEMICAL	WIP-Pressure Washer Project Acct#2207	692032	02/16/2023	5,385.95
CLEAN ENERGY	Inventory Repair Parts	691939	02/09/2023	5,383.14
US BANK VOYAGER FLEET SYSTEMS	Unleaded/Diesel Fuel	692047	02/16/2023	5,098.72
PALM SPRINGS MOTORS, INC.	Inventory Repair Parts	692088	02/23/2023	4,893.77
SONSRAY FLEET SERVICES	Inventory Repair Parts	692043	02/16/2023	4,679.31
SAFETY-KLEEN CORPORATION	Lubricants- Oil	691917	02/03/2023	4,453.78
TPX COMMUNICATIONS	Communication Service	692107	02/23/2023	4,141.75
ANDERSON COMMUNICATIONS	Radio Repeater Hill Top Rental	691989	02/16/2023	4,000.00
BUREAU VERITAS NORTH AMERICA	Inventory Repair Parts	692059	02/23/2023	3,750.94
TWO KNIGHTS INSURANCE SERVICES	Benefit Management Expenses	691973	02/09/2023	3,464.00
FRANKLIN TRUCK PARTS, INC	Inventory Repair Parts	692005	02/16/2023	3,434.30
NFI PARTS	Inventory Repair Parts	692055	02/23/2023	3,382.79
SC FUELS	Lubricants- Oil	692036	02/16/2023	3,200.18
HOME DEPOT CREDIT SERVICES	Facility Maintenance	691949	02/09/2023	3,167.77
CDW GOVERNMENT, INC	WIP-View Sonic Computer Monitors Project Acct#1903	691994	02/16/2023	3,104.46
IMPERIAL IRRIGATION DIST	Utilities	691901	02/03/2023	3,102.82
CHARTER COMMUNICATIONS	Utilities	692037	02/16/2023	2,974.98
BURRTEC WASTE & RECYCLING SERVICES	Trash Service	691934	02/09/2023	2,885.13
FULTON DISTRIBUTING	Bus Stop Supplies	692068	02/23/2023	2,841.26
PRUDENTIAL OVERALL SUPPLY	Uniforms	692030	02/16/2023	2,836.79
PACKET FUSION, INC.	Communications	692087	02/23/2023	2,819.03
NFI PARTS	Inventory Repair Parts	691929	02/09/2023	2,805.29
GILLIG LLC	Inventory Repair Parts	691898	02/03/2023	2,787.53
ELDORADO NATIONAL (CALIFORNIA), INC.	Inventory Repair Parts	691893	02/03/2023	2,769.15
FORENSIC DRUG TESTING SERVICES	Alcohol & Drug Testing	691896	02/03/2023	2,670.75
HOLLAND GLASS AND MIRROR	Repair Claims	691892	02/03/2023	2,610.00
CALIFORNIA STATE DISBURSEMENT UNIT	Garnishment	691938	02/09/2023	2,584.66
CALIFORNIA STATE DISBURSEMENT UNIT	Garnishment	692061	02/23/2023	2,498.35
FORENSIC DRUG TESTING SERVICES	Alcohol & Drug Testing	692004	02/16/2023	2,433.00
INLAND LIGHTING SUPPLIES, INC.	Electrical Expenses	691903	02/03/2023	2,406.60
VALLEY OFFICE EQUIPMENT, INC.	Copier Services	692048	02/16/2023	2,404.75
ROBERT BACH	Consulting-General	692033	02/16/2023	2,377.24
ALLIED REFRIGERATION, INC	Freon & Coolant	691982	02/16/2023	2,322.43
BROADLUX, INC.	Repair Parts-CNG	691884	02/03/2023	2,243.10

Vendor Filed As Name A-1 ALTERNATIVE FUEL SYSTEMS/A-1 AUTO	Description Inventory Repair Parts	Check # 691983	Payment Date 02/16/2023	Payment Amount 2,165.91
PASTION INDUSTRIES, INC	WIP-Fire Alarm (5) Additional Pull Station Project Acct#1912-02	692089	02/23/2023	2,150.00
INTERNATIONAL E-Z UP, INC.	Board Room Supplies	691904	02/03/2023	2,130.00
SOUTH COAST AQMD	Permits & Licenses	691969	02/09/2023	2,026.89
QUADIENT FINANCE USA, INC.	Postage	691964	02/09/2023	2,020.89
ELDORADO NATIONAL (CALIFORNIA), INC.	Inventory Repair Parts	692069	02/23/2023	1,876.77
JOSEPH LYNN FRIEND	Contracted Services	692015	02/16/2023	1,852.50
SWRCB ACCOUNTING OFFICE	Permits & Licenses	692042	02/16/2023	1,738.00
RUSH TRUCK CENTERS OF CALIFORNIA, INC.	Inventory Repair Parts	692097	02/23/2023	1,636.35
GILLIG LLC	Inventory Repair Parts	692007	02/16/2023	1,619.40
HD INDUSTRIES	Outside Repair-Fixed Route	691948	02/09/2023	1,605.00
WELTYS ENTERPRISES, INC.	Printing Expense	692111	02/23/2023	1,573.91
GRAINGER	Facility Maintenance	692009	02/16/2023	1,572.86
COMPRESSOR DESIGN AND SERVICES INC	Repair Parts-CNG	691889	02/03/2023	1,546.67
N/S CORPORATION	Facility Maintenance	691908	02/03/2023	1,525.92
FRONTIER COMMUNICATIONS	Utilities- OPS Bldg	692072	02/23/2023	1,525.00
WILLIAM LOPER	Consulting-General	692112	02/23/2023	1,500.00
TOTAL CARE WORK INJURY CLINIC	Medical Exam & Testing	692053	02/16/2023	1,495.00
MILE3 WEB DEVELOPMENT	Website Maintenance	692020	02/16/2023	1,470.00
DESERT SUN PUBLISHING CO., THE	Advertising	692067	02/23/2023	1,443.20
C V WATER DISTRICT	Utilities	692065	02/23/2023	1,443.20
SERVEXO	Security Services	691921	02/03/2023	1,423.50
GILLIG LLC	Inventory Repair Parts	692074	02/23/2023	1,420.22
OMNITRACS, LLC	General Services	691960	02/09/2023	1,380.00
MAGALDI & MAGALDI, INC.	Inventory Repair Parts	692018	02/16/2023	1,351.97
WELTYS ENTERPRISES, INC.	Bus Stop Schedules	692050	02/16/2023	1,336.42
ROMAINE ELECTRIC CORP.	Inventory Repair Parts	692035	02/16/2023	1,303.30
ROMAINE ELECTRIC CORP.	Inventory Repair Parts	692095	02/23/2023	1,275.20
CDW GOVERNMENT, INC	SunRide Ride Share Expenses	691886	02/03/2023	
OPW FUELING COMPONENTS	Inventory Repair Parts	691912	02/03/2023	1,256.67
SC FUELS	Lubricants- Oil	691912	02/03/2023	1,246.57 1,229.70
CAMERON WELDING SUPPLY	WIP- Nitrogen 6 pack Project Acct#2107	692062	02/23/2023	1,229.70
GRAINGER	Inventory Repair Parts	692002	02/23/2023	
HD INDUSTRIES	Inventory Repair Parts	692010	02/23/2023	1,223.57
CALIFORNIA DEPARTMENT OF TAX & FEE	Permits & Licenses	692060	02/23/2023	1,185.73
HOLLAND GLASS AND MIRROR	Repair Claims	691999		1,182.00
DESERT PROMOTIONAL AND EMBROIDERY, LLC	Employee Expense		02/16/2023	1,180.00
C V WATER DISTRICT	Utilities	691997	02/16/2023	1,178.85
FULTON DISTRIBUTING		691888	02/03/2023	1,057.66
	Emergency Preparedness Supplies	691944	02/09/2023	1,055.95

Vendor Filed As Name ULINE, INC.

Total Checks Over \$1,000 Total Checks Under \$1,000 **Total Checks**

Description **Emergency Preparedness Supplies**

Check # 692046

Payment Date 02/16/2023

Payment Amount 1,009.74

\$1,883,671.34 \$38,029.25 \$1,921,700.59

SunLine Transit Agency

CONSENT CALENDAR

DATE: April 26, 2023

RECEIVE & FILE

- TO: Finance/Audit Committee Board of Directors
- RE: Credit Card Statements for February 2023

Summary:

The attached report summarizes the Agency's credit card expenses for February 2023. Credit card transactions through the CEO/General Manager credit card align with the statement closing date of March 3, 2023. The report also summarizes transactions for the credit card utilized for Procurement which aligns with the statement closing date of February 28, 2023.

Recommendation:

Receive and file.

SunLine Transit Agency Visa Credit Card Statement Closing Date: 03/03/2023 Name on Card: Lauren Skiver

	Trans. Date	Post Date	Reference	Detail - Description	Credits	Charges
1	2/9/2023	2/9/2023	Panera	Panera Catering Order; ATU and SunLine Negotiations Meeting		\$153.35
2	2/8/2023	2/10/2023	Domino's	Domino's Catering Order; Performance Department Team Meeting		\$76.06
3	2/16/2023	2/19/2023	Planet Hollywod	2023 Marketing & Communications Workshop in Las Vegas, NV - Lodging Deposit; Ruby Galvan, Communications Coordinator		\$213.16
4	2/26/2023	2/27/2023	Grand Hyatt	2023 APTA Legislative Conference in Washington, D.C Lodging Deposit; Lauren Skiver, CEO/General Manager		\$406.92
				Credits and Charges:	\$0.00	\$849.49



Page 1 of 2

SUB ACCOUNT MEMO STATEMENT

Prepared For	SUNLINE TRANSIT LAURA SKIVER
Sub Account Number	
Statement Closing Date	03/03/23
Next Statement Date	04/03/23

For Customer Service Call: 800-231-5511

Inquiries or Questions: Wells Fargo SBL PO Box 29482 Phoenix, AZ 85038-8650

Monthly Spending Limit* \$40,000

*Available funds are subject to the monthly spending limit and the available credit on the control account.

Sub Account Summary

Purchases and Other Charges	+	\$849.49
Cash Advances	+	\$0.00
Credits	3 2 3	\$0.00
Statement Total		\$849.49

The transactions detailed reflect activity on this card number only. The company control account has been billed for all transactions. Please refer payment inquiries to your company card administrator or owner.

Sub Account Transactions

Trans Post	Reference Number	Description	Credits	Charges
02/09 02/09 02/08 02/10 02/16 02/19 02/26 02/27 03/03 03/03	24692161834GXMFJZ 244450018EJ27WMQE 24943001G05MX27LW 24943001TM0EN39R9 000000000000COMPC	PANERA BREAD #601771 O 760-895-6948 CA DOMINO'S 8148 562-522-2583 CA PLANET HOLLYWD ADV DEPO 8662094732 NV GRAND HYATT WASHINGTON 8558690846 DC TOTAL \$849.49 TOTAL \$849.49		153.35 76.06 213.16 406.92

All transactions detailed above have been billed to the company control account.

Wells Fargo News

Take advantage of the features that come with Online Banking:

Messages and alerts: Stay informed about your account with updates sent to your email or mobile phone. Automatic Payments: Never miss a payment, avoid late charges, and protect your credit rating.

See reverse side for important information.

The transactions detailed on this statement are for informational use only.

Sub Account Number No Payment is due on this Sub Account

որվիլիկուլիրուլիկոկներինընինունընեն

ELITE CARD PAYMENT CENTER PO BOX 77066 MINNEAPOLIS MN 55480-7766 YTG 29 Page 11 of 83

SunLine Transit Agency Visa Credit Card Statement Closing Date: 02/28/2023 Name on Card: Walter Watcher (Procurement Card)

Trans. Date	Post. Date	Name	Detail-Description	Credits	Cha	arges
1 2/1/2023	2/2/2023	Amazon	Lamp Instant Start Electronic Ballast		\$	202.20
2 2/2/2023	2/3/2023	Amazon	Alexa for Business Subscription		\$	6.40
	2/3/2023	Amazon	Replacement UPS Batteries		\$	538.74
4 2/3/2023	2/6/2023	Coach and Equip. mfg.	Kinro Scissor Latch Assembly (Qty: 15)		\$	328.35
5 2/6/2023	2/7/2023	Audiosears Corporation	Cradle for Avial Handset		\$	451.25
6 2/7/2023	2/8/2023	Sams Club	Bottle Water for "We Love Our Customers" Marketing Initiative		\$	142.78
7 2/7/2023	2/8/2023	Branon Instrument Co.	WIKA Needle Valve		\$	169.26
					\$	105.84
8 <u>2/7/2023</u>	2/8/2023	Newark Corporation	Resistor HS Series		\$	34.44
9 2/7/2023	2/8/2023	Sams Club	Napkins		\$	17.23
0 2/8/2023	2/9/2023	Amazon	Automotive relay (2-pack) Logitech Wireless Keyboard and mouse combo		\$ \$	77.49
.1 2/8/2023	2/9/2023	Amazon			\$ \$	
2 2/8/2023	2/9/2023	Walmart	Weed Control Solution for Landscaping on Agency Property			63.36
3 2/8/2023	2/10/2023	Sams Club	Boardroom Supplies		\$	15.06
4 2/8/2023	2/10/2023	Sams Club	Boardroom Supplies		\$	370.13
5 2/14/2023	2/15/2023	Amazon	Fuses		\$	71.55
6 2/14/2023	2/16/2023	The Home Depot	Graffiti remover/ Stiff Chisel Scrapper		\$	228.96
7 2/15/2023	2/16/2023	Qr-code-Generator.com	QR Code Service for Marketing		\$	193.80
.8 2/17/2023	2/20/2023	Cotterman Co.	Replacement Base Panel for Ladder		\$	397.95
.9 2/18/2023	2/20/2023	Amazon	Pegboard Hooks shelving Fit 1/8" and 1/4" Peg board		\$	48.38
0 2/23/2023	2/24/2023	Amazon	10 -Bussmann Fuses		\$	67.54
1 2/25/2023	2/27/2023	Priority Tire LLC	165/70R12 77T Tires for Support Vehicle		\$	292.81
2 2/26/2023	2/27/2023	Amazon	4pack Original charger lightning to USB		\$	45.21
3 2/26/2023	2/27/2023	Amazon	Milton 1/4" NPT Rubber Filer Spout Faucet		\$	60.66
					\$	70.74
4 2/27/2023	2/28/2023	Amazon	Logitech H390 Wired Headset, stereo headphones	\$ -		4,000.13

WELLS FARGO

Statement Summary

ame Walter Watcher		Company	Sunline	Transit Agency		
ccount # XXXX-XXXX-7572		Currency	US Dol	ar		
eporting Period 2/1/2023 - 2/28/2023						
Trans Date Post Date Merchant Name	Charge Codes		Approved	Personal	Receipt	Amoun
1 2/1/2023 2/2/2023 Amzn Mktp Us						202.2
Purchase Amzn Mktp Us	General Ledger Code: 5099900002 Fund: 00					
Amazon - Lighting Ballasts (10) - Facilities						
2 2/2/2023 2/3/2023 Amazon Web Services						6.4
Purchase Amazon Web Services	General Ledger Code: 5039903800 Fund: 00					
Amazon - Alexa for Business Subscription - Executive						
3 2/2/2023 2/3/2023 Amzn Mktp Us						538.7
Purchase Amzn Mktp Us	General Ledger Code: 5099900002 Fund: 00					
Amazon - Replacement UPS Battery - IT Department						
4 2/3/2023 2/6/2023 Coach & Equipment Mfg.						328.3
Purchase Coach & Equipment Mfg.	General Ledger Code: 5099900002 Fund: 00					
Coach Bus & Equipment - Egress Handles Parts Inventory - Finance						
5 2/6/2023 2/7/2023 Audiosears Corporation						451.2
Purchase Audiosears Corporation	General Ledger Code: 5049900010 Fund: 00					
Audiosears - Avail Replacement Cradles (20) Inventory- Finance						

RUN DATE 3/1/2023

	Merchant Name	Charge Codes	Approved	Personal	Receipt	Amount
	Sams Club #6609					142.78
Purchase Sams Club #660	9	General Ledger Code: 5099900002 Fund: 00				
Sam's Club - Bottled Wa	ter Cases (11) - Marketing					
7 2/7/2023 2/8/2023	Branom Instrument Comp					169.26
Purchase Branom Instrume	ent Comp	General Ledger Code: 5099900002 Fund: 00				
Branom Instrument - Wik	xa Needle Valves (2) - SunFuels					
	Newark Corporation					105.84
Purchase Newark Corpora	tion	General Ledger Code: 5040300200 Fund: 00				
Newark - Bus Lift Resisto	ors (6) - Facilities					
9 2/7/2023 2/8/2023	Samsclub #6609					34.44
Purchase Samsclub #6609		General Ledger Code: 5099900002 Fund: 00				
Sam's Club - Napkins (2)) - Facilities					
10 2/8/2023 2/9/2023	Amzn Mktp Us					17.23
Purchase Amzn Mktp Us		General Ledger Code: 5099900002 Fund: 00				
Amazon - Engine Relays	s (2) Fixed Route - Maintenance	Fund. 00				
11 2/8/2023 2/9/2023	Amzn Mktp Us					77.49
Purchase Amzn Mktp Us		General Ledger Code: 5099900002 Fund: 00				
Amazon - Keyboard & N	louse Combo (3) - IT Department					

RUN DATE 3/1/2023

Trans Date Post Date Merchant Name	Charge Codes	Approved	Personal	Receipt	Amount
12 2/8/2023 2/9/2023 Walmart.Com					63.36
Purchase Walmart.Com	General Ledger Code: 5099900002 Fund: 00				
Walmart.com - Lawn Maintenance Supply - Facilities					
13 2/8/2023 2/10/2023 Samsclub.Com					385.19
Purchase Samsclub.Com	General Ledger Code: 5099900002 Fund: 00				
Sam's Club - Boardrooom Supplies - Facilities					
14 2/14/2023 2/15/2023 Amzn Mktp Us					71.55
Purchase Amzn Mktp Us	General Ledger Code: 5099900002 Fund: 00				
Amazon - Bussman Fuses (10) - Facilities					
15 2/14/2023 2/16/2023 The Home Depot #0667					228.96
Purchase The Home Depot #0667	General Ledger Code: 5049900011 Fund: 00				
Home Depot - Graffiti Remover (10) & Scrapers (10) - Maintenance					
16 2/15/2023 2/16/2023					1.92
Other Debits Currency Conversion Fee	Fund: 00				
QR Code Software - Currency Fee - Marketing					
17 2/15/2023 2/16/2023 Qr-Code-Generator.Com					191.88
Purchase Qr-Code-Generator.Com	General Ledger Code: 5030300011 Fund: 00				
QR Code Generator - QR Code Software Subscription - Marketing					
18 2/17/2023 2/20/2023 Cotterman Co.					397.95
Purchase Cotterman Co.	General Ledger Code: 5049900010 Fund: 00				
Cotterman - Repairs Parts Rolling Ladder - Facilities					

RUN DATE 3/1/2023

Trans Date Post Date Me	erchant Name	Charge Codes	Approved	Personal	Receipt	Amount
19 2/18/2023 2/20/2023 An	nzn Mktp Us					48.38
Purchase Amzn Mktp Us		General Ledger Code: 5099900002 Fund: 00				
Amazon - Pegboard Hooks	Parts Department - Finance	_				
20 2/23/2023 2/24/2023 An	nzn Mktp Us					67.54
Purchase Amzn Mktp Us		General Ledger Code: 5099900002 Fund: 00				
Amazon - Bussman Fuses	(10) - Facilites	_				
21 2/25/2023 2/27/2023 Pri	iority Tire Llc					292.81
Purchase Priority Tire Llc		General Ledger Code: 5039903800 Fund: 00				
Priority Tire - Safety Cart T	ires (2) - Maintenance	_				
22 2/26/2023 2/27/2023 An	nzn Mktp Us					45.21
Purchase Amzn Mktp Us		General Ledger Code: 5099900002 Fund: 00				
Amazon - Charging Cable L	ightning (12) - IT Department	_				
23 2/26/2023 2/27/2023 An	nazon.Com*hd1g32og1					60.66
Purchase Amazon.Com*hd1g	32og1	General Ledger Code: 5099900002 Fund: 00				
Amazon - Rubber Water Fil	ller Spouts (3) - Maintenance	_				
24 2/27/2023 2/28/2023 An	nazon.Com*hd8tm4zi1 Amzn					70.74
Purchase Amazon.Com*hd8tr	n4zi1 Amzn	General Ledger Code: 5099900002 Fund: 00				
Amazon - Wired Headsets	USB (3) - IT Department					

Transaction Count: 24 Total: 4,000.13

Employee Signature

Date

Authorized Approver Signature

Date

SunLine Transit Agency

CONSENT CALENDAR

DATE: April 26, 2023

RECEIVE & FILE

- TO: Finance/Audit Committee Board of Directors
- RE: Monthly Budget Variance Report for February 2023

Summary:

The budget variance report compares revenues and expenses to the respective line item budgets. The report identifies current monthly revenues and expenses as well as fiscal year to date (FYTD) values. The budgetary figures are represented as a straight line budget. Accordingly, the current monthly budget values are calculated by taking 1/12th of the annual budget. The FYTD budget values for the month of February 2023 are equal to 8/12^{ths} of the yearly budget.

Year to Date Summary

- As of February 28, 2023, the Agency's FYTD revenues are \$110,289 or 10.56% above the FYTD budget due to an increase in ridership over FY22.
- As of February 28, 2023, the Agency's FYTD expenditures are \$1,943,166 or 6.32% below the FYTD budget.

Monthly Spotlight:

• The negative variance in CNG fuel is primarily attributed to increased usage of CNG fixed route vehicles over budgeted estimates and an increase in the cost of natural gas.

Recommendation:

Receive and file.

SunLine Transit Agency Budget Variance Report February 2023

		Current Month		Fiscal Year to Date				
Description	FY23 Total Budget	Actual	Budget	Positive (Negative)	FYTD Actual	FY23 FYTD Budget	Positive (Negative)	Percentage Remaining
Operating Revenues:			5	· 3 /				3
Passenger Revenue	1,529,001	136,690	127,417	9,273	1,128,485	1,019,334	109,151	26.2%
Other Revenue	37,500	2,720	3,125	(405)	26,228	25,000	1,228	30.1%
Total Operating Revenue	1,566,501	139,410	130,542	8,868	1,154,713	1,044,334	110,379	26.3%
Operating Expenses:								
Operator & Mechanic Salaries & Wages	9,851,638	689,072	820,970	131,898	5,648,444	6,567,759	919,314	42.7%
Operator & Mechanic Overtime	1,067,000	49,513	88,917	39,404	964,960	711,333	(253,627)	9.6%
Administration Salaries & Wages	6,986,398	491,042	582,200	91,158	4,081,925	4,657,599	575,674	41.6%
Administration Overtime	105,449	(187)	8,787	8,975	61,462	70,300	8,838	41.7%
Fringe Benefits	10,874,750	716,045	906,229	190,184	6,372,379	7,249,834	877,455	41.4%
Communications	277,879	20,225	23,157	2,932	165,370	185,253	19,883	40.5%
Legal Services	398,485	30,146	33,207	3,061	358,488	265,657	(92,832)	10.0%
Computer/Network Software Agreement	750,000	59,272	62,500	3,228	476,929	500,000	23,071	36.4%
Uniforms	132,610	7,560	11,051	3,491	35,876	88,407	52,530	72.9%
Contracted Services	704,809	71,749	58,734	(13,015)	415,275	469,873	54,598	41.1%
Equipment Repairs	34,000	1,188	2,833	1,645	2,899	22,667	19,767	91.5%
Security Services	200,000	19,007	16,667	(2,340)	153,540	133,333	(20,207)	23.2%
Fuel - CNG	1,599,327	659,648	133,277	(526,371)	2,088,249	1,066,218	(1,022,031)	-30.6%
Fuel - Hydrogen	1,250,000	71,959	104,167	32,208	932,993	833,333	(99,660)	25.4%
Tires	237,165	9,328	19,764	10,436	133,821	158,110	24,289	43.6%
Office Supplies	71,085	3,784	5,924	2,140	38,962	47,390	8,428	45.2%
Travel/Training	136,980	5,745	11,415	5,670	50,331	91,320	40,989	63.3%
Repair Parts	1,627,700	160,013	135,642	(24,371)	1,109,706	1,085,133	(24,573)	31.8%
Facility Maintenance	49,300	3,506	4,108	602	43,515	32,867	(10,649)	11.7%
Electricity - CNG & Hydrogen	1,345,000	82,395	112,083	29,688	1,014,868	896,667	(118,202)	24.5%
Natural Gas	2,325,000	819,683	193,750	(625,933)	2,375,672	1,550,000	(825,672)	-2.2%
Water and Gas	13,500	988	1,125	137	7,998	9,000	1,002	40.8%
Insurance Losses	1,650,000	454,173	137,500	(316,673)	964,328	1,100,000	135,672	41.6%
Insurance Premium - Property	79,394	11,033	6,616	(4,417)	88,821	52,929	(35,892)	-11.9%
Repair Claims	200,000	16,901	16,667	(234)	132,685	133,333	648	33.7%
Fuel Taxes	70,998	10,660	5,916	(4,744)	83,593	47,332	(36,261)	-17.7%
Other Expenses	7,014,340	554,397	584,528	30,131	4,013,475	4,676,227	662,752	42.8%
Self Consumed Fuel	(2,967,162)	(736,188)	(247,264)	488,924	(3,035,968)	(1,978,108)	1,057,860	-2.3%
Total Operating Expenses (Before Depreciation)		4,282,658	3,840,471	(442,188)	28,780,598	30,723,764	1,943,166	37.5%
Operating Expenses in Excess of Operating Rev	/enue	\$ (4,143,249)			\$ (27,625,886)			
Subsidies:								
Local - Measure A, Commuter 10, Haul Pass	11,231,000	1,045,232	935,917	(109,315)	6,969,279	7,487,333	518,055	37.9%
State - LTF, LCTOP	24,349,683	2,266,144	2,029,140	(237,004)	15,109,939	16,233,122	1,123,183	37.9%
Federal	8,938,462	831,873	744,872	(87,001)	5,546,668	5,958,975	412,306	37.9%
Total Subsidies	44,519,145	4,143,249	3,709,929	(433,320)	27,625,886	29,679,430	2,053,544	37.9%
Net Operating Gain (Loss) After Subsidies	\$-	\$-			\$ -			

SunLine Transit Agency Budget Variance Report February 2023

		Current Month			Fiscal Year to Date			
Description	FY23 Total Budget	Actual	Budget	Positive (Negative)	FYTD Actual	FY22 FYTD Budget	Positive (Negative)	Percentage Remaining
Operating Expenses:								
Wages & Benefits	28,885,236	1,945,484	2,407,103	461,619	17,129,170	19,256,824	2,127,654	40.7%
Services	5,284,960	393,363	440,413	47,051	3,149,361	3,523,307	373,945	40.4%
Fuels & Lubricants	3,064,617	747,351	255,385	(491,967)	3,156,572	2,043,078	(1,113,494)	-3.0%
Tires	237,165	9,328	19,764	10,436	133,821	158,110	24,289	43.6%
Materials and Supplies	2,265,936	188,872	188,828	(44)	1,385,516	1,510,624	125,108	38.9%
Utilities	4,029,280	945,340	335,773	(609,566)	3,646,627	2,686,187	(960,441)	9.5%
Casualty & Liability	3,561,934	672,331	296,828	(375,503)	2,391,975	2,374,623	(17,352)	32.8%
Taxes and Fees	70,998	10,660	5,916	(4,744)	83,593	47,332	(36,261)	-17.7%
Miscellaneous Expenses	1,652,682	106,117	137,724	31,607	739,931	1,101,788	361,857	55.2%
Self Consumed Fuel	(2,967,162)	(736,188)	(247,264)	488,924	(3,035,968)	(1,978,108)	1,057,860	-2.3%
Total Operating Expenses (Before Depreciation)	46,085,646	4,282,658	3,840,471	(442,188)	28,780,598	30,723,764	1,943,166	37.5%
Revenues:								
Passenger Revenue	1,529,001	136,690	127,417	9,273	1,128,485	1,019,334	109,151	26.2%
Other Revenue	37,500	2,720	3,125	(405)	26,228	25,000	1,228	30.1%
Total Operating Revenue	1,566,501	139,410	130,542	8,868	1,154,713	1,044,334	110,379	26.3%
Net Operating Gain (Loss)		\$ (4,143,249)			\$ (27,625,886)			
Subsidies:								
Local - Measure A, Commuter 10, Haul Pass	11,231,000	1,045,232	935,917	(109,315)	6,969,279	7,487,333	518,055	37.9%
State - LTF, LCTOP	24,349,683	2,266,144	2,029,140	(237,004)	15,109,939	16,233,122	1,123,183	37.9%
Federal - CMAQ,5307,5309,5310,5311,5311(f),5312	8,938,462	831,873	744,872	(87,001)	5,546,668	5,958,975	412,306	37.9%
Total Subsidies	44,519,145	4,143,249	3,709,929	(433,320)	27,625,886	29,679,430	2,053,544	37.9%
Net Operating Gain (Loss) After Subsidies	\$ -	\$		-	\$			

Budget Variance Analysis - SunLine Transit Agency

Passenger Revenue

- The positive variance in passenger revenue is due to an 20.4% increase in ridership over FY22.
- As of February, ridership was at 20.4% above FY22 FYTD totals.
- Total system ridership was 259,213 trips above FY22 FYTD amounts.

	Rid	lers	hiı	þ

	FY22-February	FY23-February	Variance	%Δ
Fixed Route	175,268	213,317	38,049	21.7%
Paratransit	7,838	8,895	1,057	13.5%
SolVan	1,234	1,580	346	28.0%
SunRide	317	784	467	147.3%
System Total	184,657	224,576	39,919	21.6%

Ridership						
	FYTD-FY22	FYTD-FY23	Variance	%Δ		
Fixed Route	1,375,280	1,666,156	290,876	21.2%		
Paratransit	65,389	70,271	4,882	7.5%		
SolVan	10,735	12,789	2,054	19.1%		
SunRide	3,322	4,642	1,320	39.7%		
System Total	1,454,726	1,753,858	299,132	20.6%		

Other Revenue

• Other revenue is within an accepted range of the budget amount.

Operator & Mechanic Salaries & Wages

• The positive variance in operator and mechanic wage expenditures is attributed to absences and vacant positions.

Operator & Mechanic Overtime

The negative variance is primarily attributed to required overtime for operators and mechanics to cover absences.

Administration Salaries & Wages

• The positive variance in administrative salaries and wages is attributed to vacant positions across the Agency.

Administration Overtime

• Administrative overtime expenses are within an accepted range of the budget amount.

Fringe Benefits

• Savings in fringe benefit expenditures are associated with vacancies across the Agency.

Communications

• Savings in communications are primarily attributed to fewer YTD cellular expenditures.

Legal Services

- Legal service fees are a variable cost that change depending on usage; expenditures vary from month-to-month.
- Legal services have had higher expenses due to negotiations and labor legal counsel.

Computer/Network Software Agreement

Software agreement expenditures are dependent on annual renewals of software agreements.

Uniforms

• Savings in uniform expenditures are related to fewer employees utilizing the entire uniform allowance.

Contracted Services

• The positive variance in contracted services is attributed to multiple expense line items which have not yet been incurred.

Equipment Repairs

• The positive variance in equipment repair is attributed to fewer YTD repairs than budgeted.

Security Services

• Security service costs have increased due to in increase in scope and services of the security guards.

Fuel - CNG

- The negative variance is primarily attributed to increased usage of CNG fixed route vehicles over budgeted estimates for FY23.
- The negative variance is also attributed to an increase in the cost of natural gas.

Fuel - Hydrogen

• The negative variance is attributed to an increase cost of hydrogen production.

Tires

• The lower tire expenditures are attributed to fewer miles than the budgeted amount.

Office Supplies

• Office Supplies expenditures are within an acceptable range of the budgeted amount.

Travel/Training

• The favorable variance for travel & training savings can be attributed to different times at which training sessions are attended.

Repair Parts

• The negative variance is primarily attributed to higher FYTD expenses for fixed route vehicles in the months of September through November.

Facility Maintenance

• The negative variance primarily due to bus vacuum repairs in the month of January.

Electricity - CNG & Hydrogen

• The unfavorable variance is due to the increased kilowatt usage in production of hydrogen.

Natural Gas

• The negative variance is attributed to increased natural gas usage due to an increase in outside fuel sales and cost of natural gas used to produce CNG.

Water and Gas

• Water and gas expenses are within an acceptable range of the budget.

Insurance Losses

• Insurance loss experience has not exceeded budgeted expectations as of January.

Insurance Premium - Property

• Insurance premiums for property increased exceeding budgeted amount.

Repair Claims

• Repair claim expenses are within an acceptable range of the budget.

Fuel Taxes

• The negative variance in fuel taxes is due to larger fleet fuel sales.

Other Expenses

• Costs vary from month to month depending on the needs of the Agency or when programs are active.

Self-Consumed Fuel

• The positive variance in self-consumed fuel is due to higher fuel cost.

SunLine Transit Agency

CONSENT CALENDAR

DATE: April 26, 2023

RECEIVE & FILE

- TO: Finance/Audit Committee Board of Directors
- RE: Contracts Signed between \$25,000 and \$250,000 for March 2023

Summary:

In accordance with Chapter 2, Section 1.2 of the Procurement Policy, the attached report summarizes SunLine's contracts, purchase orders and amendments signed in excess of \$25,000 and less than \$250,000. This ensures the Board is aware of the obligations entered into under the CEO/General Manager's authority.

There was one (1) agreement, one (1) amendment and one (1) purchase order executed between \$25,000 and \$250,000:

Vendor	Purpose	Amount
BAE Systems	HV Batteries for Fuel Cell Bus	\$39,190.00
AALRR	Labor Counsel	\$120,000.00
TruGuard Security Services	Increase Coverage of Security Guards	\$56,940.00

Recommendation:

Receive and file.

Contracts Signed Between \$25,000 and \$250,000

March 2023

Vendor	Product/Service	Need	Budgeted	Budgeted Amount	Cost	Туре
BAE Systems	Batteries	HV Batteries for Fuel Cell Bus	FY23	\$39,190.00	\$39,190.00	Purchase Order
AALRR	Legal Services	Labor Counsel	FY23 FY24	\$120,000.00	\$120,000.00	Agreement
Truguard Security Services	Enhanced Security	Increase Coverage of Security Guards	FY23	\$56,940.00	\$56,940.00	Amendment

SunLine Transit Agency

CONSENT CALENDAR

DATE: April 26, 2023

RECEIVE & FILE

- TO: Finance/Audit Committee Board of Directors
- RE: Union & Non-Union Pension Investment Asset Summary for February 2023

Summary:

The pension asset summary demonstrates the market value of all assets as well as the total asset allocation for SunLine's union and non-union retirement plans. The following table states the target and range values for asset allocations based on the current investment policy:

Ass	Asset Class		Range
Growth Assets	Growth Assets		
	Domestic Equity	36.0%	16% – 56%
International Equity		19.0%	0% - 39%
	Other		0% – 20%
Income Assets			
	Fixed Income	45.0%	25% - 65%
	Other	0.0%	0% – 20%
Real Return Assets		0.0%	0% – 20%
Cash Equivalent	ts	0.0%	0% – 20%

For the month of February, SunLine's investments fell within the approved range of investment type for the union and non-union assets.

Ass	et Class	Actual	Range
Growth Assets			
	Domestic Equity	35.6%	16% – 56%
International Equity		18.6%	0% - 39%
	Other	1.4%	0% – 20%
Income Assets			
	Fixed Income	42.5%	25% - 65%
	Other	1.1%	0% – 20%
Real Return Ass	sets	0.0%	0% – 20%

Union

Cash Equivalents 0.9% 0% - 20%
--

Non-Union

Asset Class		Actual	Range
Growth Assets	Growth Assets		
	Domestic Equity	35.6%	16% – 56%
International Equity		18.6%	0% - 39%
	Other	1.4%	0% – 20%
Income Assets			
	Fixed Income	42.5%	25% - 65%
	Other	1.1%	0% – 20%
Real Return Assets		0.0%	0% – 20%
Cash Equivalents		0.8%	0% – 20%

Components may not sum to 100.0% due to rounding.

For the month of February, the market value of assets decreased by \$907,242 and \$894,637 for the union and non-union plans, respectively. The negative returns mirrored the overall market loss due to uncertain market conditions. Short-term losses are expected over the long-term investment strategy for the Agency's pension plans

Month to Month Asset Comparison

Month	Market Value - Union	Market Value – Non-Union
January 2023	\$36,638,388	\$36,711,529
February 2023	\$35,731,146	\$35,816,892
Increase (Decrease)	(\$907,242)	(\$894,637)

Recommendation:

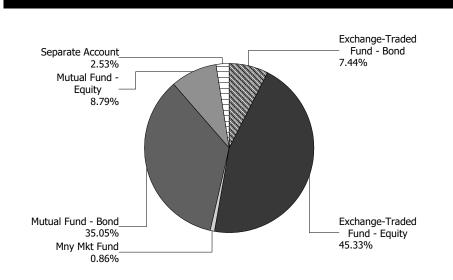
Receive and file.

Portfolio Summary and Statistics

For the Month Ending February 28, 2023

SUNLINE EMPLOYEES RETIREMENT BARGAINING -

	Account Summary		
Description	Par Value	Market Value	Percent
Separate Account	774,519.37	903,732.71	2.53
Mutual Fund - Equity	98,354.73	3,141,231.66	8.79
Mutual Fund - Bond	1,280,159.81	12,525,057.07	35.05
Money Market Mutual Fund	306,769.63	306,769.63	0.86
Exchange-Traded Fund - Equity	168,599.00	16,195,160.46	45.33
Exchange-Traded Fund - Bond	34,923.00	2,659,194.49	7.44
Managed Account Sub-Total	2,663,325.54	35,731,146.02	100.00%
Accrued Interest		0.00	
Total Portfolio	2,663,325.54	35,731,146.02	
Unsettled Trades	0.00	0.00	



Sector Allocation

Detail of Securities Held & Market Analytics

For the Month Ending February 28, 2023

SUNLINE EMPLOYEES RETIREMENT BARGAINING -

Security Type/Description Dated Date/Coupon/Maturity	CUSIP	Ticker	Shares	Average Cost/Share	Original Cost	Market Price	Market Value	Unreal G/L on Cost	Percentage
Exchange-Traded Fund - Bond									-
ISHARES CORE U.S. AGGREGATE	464287226	AGG	19,342.00	98.65	1,908,088.30	97.31	1,882,170.02	(25,918.28) 5.27
ISHARES INTERMEDIATE-TERM CO	464288638	IGIB	2,389.00	60.31	144,080.59	49.87	119,139.43	(24,941.16) 0.33
ISHARES INTERMEDIATE-TERM CO	464288638	IGIB	2,720.00	57.68	156,892.32	49.87	135,646.40	(21,245.92) 0.38
ISHARES INTERMEDIATE-TERM CO	464288638	IGIB	1,146.00	61.13	70,054.98	49.87	57,151.02	(12,903.96) 0.16
SHARES INTERMEDIATE-TERM CO	464288638	IGIB	965.00	61.01	58,874.65	49.87	48,124.55	(10,750.10) 0.13
ISHARES INTERMEDIATE-TERM CO	464288638	IGIB	631.00	56.69	35,771.39	49.87	31,467.97	(4,303.42) 0.09
SHARES INTERMEDIATE-TERM CO	464288638	IGIB	7,097.00	50.33	357,192.01	49.87	353,927.39	(3,264.62) 0.99
ISHARES INTERMEDIATE-TERM CO	464288638	IGIB	633.00	56.99	36,074.67	49.87	31,567.71	(4,506.96) 0.09
Security Type Sub-Total			34,923.00		2,767,028.91	446.40	2,659,194.49	(107,834.42) 7.44
Exchange-Traded Fund - Equity									
INVESCO S&P 500 EQUAL WEIGHT ETF	46137V357	RSP	2,440.00	155.89	380,371.12	146.60	357,704.00	(22,667.12) 1.00
INVESCO S&P 500 EQUAL WEIGHT ETF	46137V357	RSP	3,263.00	156.88	511,899.11	146.60	478,355.80	(33,543.31) 1.34
NVESCO S&P 500 EQUAL WEIGHT ETF	46137V357	RSP	4,594.00	140.55	645,686.70	146.60	673,480.40	27,793.70	1.88
NVESCO S&P 500 EQUAL WEIGHT ETF	46137V357	RSP	161.00	143.44	23,093.84	146.60	23,602.60	508.76	0.07
NVESCO S&P 500 EQUAL WEIGHT ETF	46137V357	RSP	2,500.00	138.29	345,724.75	146.60	366,500.00	20,775.25	1.03
SHARES CORE S&P MIDCAP ETF	464287507	IJH	2,656.00	276.40	734,118.40	259.34	688,807.04	(45,311.36) 1.93
SHARES CORE S&P MIDCAP ETF	464287507	IJH	610.00	239.53	146,112.45	259.34	158,197.40	12,084.95	0.44
SHARES CORE S&P MIDCAP ETF	464287507	IJH	751.00	234.30	175,958.55	259.34	194,764.34	18,805.79	0.55
SHARES CORE S&P SMALL-CAP E	464287804	IJR	1,784.00	95.51	170,388.77	102.39	182,663.76	12,274.99	0.51
SHARES CORE S&P SMALL-CAP E	464287804	IJR	1,818.00	94.10	171,073.44	102.39	186,145.02	15,071.58	0.52
SHARES CORE S&P SMALL-CAP E	464287804	IJR	1,257.00	107.25	134,813.12	102.39	128,704.23	(6,108.89) 0.36
SHARES CORE S&P SMALL-CAP E	464287804	IJR	1,234.00	106.97	132,000.86	102.39	126,349.26	(5,651.60) 0.35
SHARES CORE S&P SMALL-CAP E	464287804	IJR	884.00	106.82	94,428.35	102.39	90,512.76	(3,915.59) 0.25
SHARES CORE S&P SMALL-CAP E	464287804	IJR	3,251.00	117.36	381,537.03	102.39	332,869.89	(48,667.14) 0.93
ANGUARD FTSE DEVELOPED MARKETS ETF	921943858	VEA	5,979.00	49.91	298,408.30	44.17	264,092.43	(34,315.87) 0.74
VANGUARD FTSE DEVELOPED MARKETS ETF	921943858	VEA	9,194.00	39.68	364,817.92	44.17	406,098.98	41,281.06	1.14
VANGUARD FTSE DEVELOPED MARKETS ETF	921943858	VEA	6,816.00	38.86	264,869.76	44.17	301,062.72	36,192.96	0.84
ANGUARD FTSE DEVELOPED MARKETS ETF	921943858	VEA	2,614.00	37.17	97,162.38	44.17	115,460.38	18,298.00	0.32
VANGUARD FTSE DEVELOPED MARKETS ETF	921943858	VEA	2,193.00	42.18	92,500.74	44.17	96,864.81	4,364.07	0.27

PFM Asset Management LLC

Account Page 3

Detail of Securities Held & Market Analytics

For the Month Ending February 28, 2023

Security Type/Description				Average	Original	Market	Market	Unreal G/L	
Dated Date/Coupon/Maturity	CUSIP	Ticker	Shares	Cost/Share	Cost	Price	Value	on Cost	Percentage
Exchange-Traded Fund - Equity									
VANGUARD FTSE DEVELOPED MARKETS ETF	921943858	VEA	3,049.00	49.33	150,405.34	44.17	134,674.33	(15,731.01	.) 0.38
VANGUARD FTSE DEVELOPED MARKETS ETF	921943858	VEA	15,565.00	42.95	668,507.41	44.17	687,506.05	18,998.64	1.92
VANGUARD TOTAL INTL STOCK	921909768	VXUS	593.00	56.01	33,213.93	53.81	31,909.33	(1,304.60	0.09
VANGUARD TOTAL INTL STOCK	921909768	VXUS	6,979.00	65.37	456,217.23	53.81	375,539.99	(80,677.24) 1.05
VANGUARD TOTAL INTL STOCK	921909768	VXUS	8,244.00	52.51	432,892.44	53.81	443,609.64	10,717.20) 1.24
VANGUARD TOTAL INTL STOCK	921909768	VXUS	21,430.00	52.12	1,116,931.60	53.81	1,153,148.30	36,216.70) 3.23
VANGUARD TOTAL INTL STOCK	921909768	VXUS	2,875.00	51.82	148,982.21	53.81	154,703.75	5,721.54	0.43
VANGUARD TOTAL INTL STOCK	921909768	VXUS	18,820.00	47.87	900,909.64	53.81	1,012,704.20	111,794.56	5 2.83
VANGUARD TOTAL INTL STOCK	921909768	VXUS	553.00	64.35	35,585.55	53.81	29,756.93	(5,828.62	.) 0.08
VANGUARD TOTAL INTL STOCK	921909768	VXUS	1,932.00	53.54	103,439.28	53.81	103,960.92	521.64	0.29
VANGUARD TOTAL STOCK MKT ETF	922908769	VTI	1,546.00	226.21	349,720.35	199.52	308,457.92	(41,262.43	6) 0.86
VANGUARD TOTAL STOCK MKT ETF	922908769	VTI	4,809.00	195.76	941,409.84	199.52	959,491.68	18,081.84	2.70
VANGUARD TOTAL STOCK MKT ETF	922908769	VTI	433.00	233.92	101,287.36	199.52	86,392.16	(14,895.20) 0.24
VANGUARD TOTAL STOCK MKT ETF	922908769	VTI	27,008.00	169.04	4,565,432.32	199.52	5,388,636.16	823,203.84	15.08
VANGUARD TOTAL STOCK MKT ETF	922908769	VTI	764.00	191.49	146,298.36	199.52	152,433.28	6,134.92	0.43
Security Type Sub-Total			168,599.00		15,316,198.45	3,862.63	16,195,160.46	878,962.01	45.32
Money Market Mutual Fund									
FIRST AMERICAN GOVERNMENT OBLIGATION - Z	31846V567	FGZXX	306,769.63	1.00	306,769.63	1.00	306,769.63	0.00) 0.86
Security Type Sub-Total			306,769.63		306,769.63	1.00	306,769.63	0.00	0.86
Mutual Fund - Bond									
BAIRD CORE PLUS BOND - INST	057071870	BCOIX	418,256.91	11.14	4,657,317.90	9.90	4,140,743.36	(516,574.54) 11.59
BBH LIMITED DURATION I	05528X851	BBBIX	106,858.76	10.00	1,068,612.83	10.04	1,072,861.97	4,249.14	3.00
DOUBLELINE CORE FIXED INCOME I	258620301	DBLFX	198,015.03	10.59	2,097,595.41	9.26	1,833,619.21	(263,976.20) 5.13
MAINSTAY MACKAY HIGH YIELD CORP BD R6	56063N881	MHYSX	60,087.04	5.61	337,328.25	4.94	296,829.99	(40,498.26	o) 0.83
PACIFIC FUNDS FLOATING RATE INCOME	69447T771	PLFRX	216.69	9.34	2,023.89	9.33	2,021.74	(2.15	i) 0.01
FUND									

PFM Asset Management LLC

Account Page 4

Detail of Securities Held & Market Analytics

For the Month Ending February 28, 2023

SUNLINE EMPLOYEES RETIREME	NT BARGAI	NING -							
Security Type/Description				Average	Original	Market	Market	Unreal G/L	
Dated Date/Coupon/Maturity	CUSIP	Ticker	Shares	Cost/Share	Cost	Price	Value	on Cost	Percentage
Mutual Fund - Bond									
VOYA INTERMEDIATE BOND R6	92913L569	IIBZX	212,579.00) 10.20	2,169,002.50	8.59	1,826,053.64	(342,948.86	5) 5.11
Security Type Sub-Total			1,280,159.81	L	14,339,610.40	63.86	12,525,057.07	(1,814,553.33) 35.05
Mutual Fund - Equity									
HARDING LOEVNER INTERNATIONAL EQUITY POR	412295107	HLMIX	27,166.56	5 27.62	750,346.39	24.52	666,124.07	(84,222.32	2) 1.86
HRTFRD SCHR EM MRKT EQ-SDR	41665H789	SEMTX	21,733.96	5 19.29	419,204.67	14.88	323,401.33	(95,803.34	ł) 0.91
JENSEN QUALITY GROWTH-Y	476313408	JENYX	33,754.25	5 51.40	1,734,969.00	53.96	1,821,379.16	86,410.16	5 5.10
JOHCM INTERNATIONAL SELECT I	46653M849	JOHIX	15,699.95	5 27.19	426,844.20	21.04	330,326.98	(96,517.22	2) 0.92
MFS EMERGING MARKETS DEBT R6	552746364	MEDHX	0.01	11.25	0.09	11.54	0.09	0.00) 0.00
VANGUARD TOT INST ST IDX - ADM	921909818	VTIAX	0.00) 33.33	0.03	28.96	0.03	0.00) 0.00
Security Type Sub-Total			98,354.73	8	3,331,364.38	154.90	3,141,231.66	(190,132.72	.) 8.79
Separate Account									
ATEL PRIVATE DEBT PARTNERS II	ATEL00019	SA406	49,000.00) 1.00	49,000.00	101.47	49,718.50	718.50) 0.14
ATEL PRIVATE DEBT PARTNERS II	ATEL00019	SA406	24,500.00) 1.00	24,500.00	101.47	24,859.25	359.25	5 0.07
ATEL PRIVATE DEBT PARTNERS II	ATEL00019	SA406	45,325.00) 1.00	45,325.00	101.47	45,989.61	664.61	0.13
ATEL PRIVATE DEBT PARTNERS II	ATEL00019	SA406	30,625.00) 1.00	30,625.00	101.47	31,074.06	449.06	5 0.09
ATEL PRIVATE DEBT PARTNERS II	ATEL00019	SA406	21,070.00) 1.00	21,070.00	101.47	21,378.95	308.95	5 0.06
ATEL PRIVATE DEBT PARTNERS II	ATEL00019	SA406	49,000.00) 1.00	49,000.00	101.47	49,718.49	718.49) 0.14
ATEL PRIVATE DEBT PARTNERS II	ATEL00019	SA406	49,980.00) 1.00	49,980.00	101.47	50,712.87	732.87	7 0.14
ATEL PRIVATE DEBT PARTNERS II	ATEL00019	SA406	12,074.46	5 1.00	12,074.46	101.47	12,251.51	177.05	5 0.03
ATEL PRIVATE DEBT PARTNERS II	ATEL00019	SA406	45,325.00) 1.00	45,325.00	101.47	45,989.61	664.61	L 0.13
ATEL PRIVATE DEBT PARTNERS II	ATEL00019	SA406	22,050.00) 1.00	22,050.00	101.47	22,373.32	323.32	0.06
ATEL PRIVATE DEBT PARTNERS II	ATEL00019	SA406	34,300.00) 1.00	34,300.00	101.47	34,802.95	502.95	5 0.10
NB SECONDARY OPPORTUNITIES V OFFSHORE	NBSOFV007	SA425	130,837.59	9 1.00	130,837.59	131.59	172,166.35	41,328.76	5 0.48
NB SECONDARY OPPORTUNITIES V OFFSHORE	NBSOFV007	SA425	191,676.07	7 1.00	191,676.07	131.59	252,222.38	60,546.31	0.71

Detail of Securities Held & Market Analytics

For the Month Ending February 28, 2023

SUNLINE EMPLOYEES RETIRE	IMENT BARGAI	INTING -							
Security Type/Description Dated Date/Coupon/Maturity	CUSIP	Ticker	Shares	Average Cost/Share	Original Cost	Market Price	Market Value	Unreal G/L on Cost	Percentage
Separate Account									
NB SECONDARY OPPORTUNITIES V OFFSHORE	NBSOFV007	SA425	68,756.25	1.00	68,756.25	131.59	90,474.86	21,718.6	1 0.25
Security Type Sub-Total			774,519.37		774,519.37	1,510.89	903,732.71	129,213.34	ł 2.53
Managed Account Sub-Total			2,663,325.54		36,835,491.14	6,039.68	35,731,146.02	(1,104,345.12	:) 99.99
Securities Sub-Total			\$2,663,325.54		\$36,835,491.14	\$6,039.68	\$35,731,146.02	(\$1,104,345.12	2) 99.99%
Accrued Interest							\$0.00		
Total Investments							\$35,731,146.02		

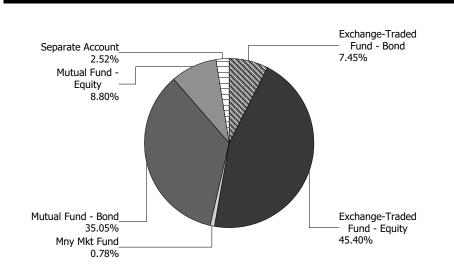
PFM Asset Management LLC

Portfolio Summary and Statistics

For the Month Ending February 28, 2023

SUNLINE EMPLOYEES RETIREMENT NON-BARGAIN -

Ac	count Summary		
Description	Par Value	Market Value	Percent
Separate Account	774,519.37	903,732.71	2.52
Mutual Fund - Equity	98,679.09	3,151,271.55	8.80
Mutual Fund - Bond	1,283,321.21	12,555,211.80	35.05
Money Market Mutual Fund	278,562.72	278,562.72	0.78
Exchange-Traded Fund - Equity	169,126.00	16,260,833.15	45.40
Exchange-Traded Fund - Bond	35,029.00	2,667,279.67	7.45
Managed Account Sub-Total	2,639,237.39	35,816,891.60	100.00%
Accrued Interest		0.00	
Total Portfolio	2,639,237.39	35,816,891.60	
Unsettled Trades	0.00	0.00	



Sector Allocation

Page 2

Detail of Securities Held & Market Analytics

For the Month Ending February 28, 2023

SUNLINE EMPLOYEES RETIREMENT NON-BARGAIN -

Security Type/Description Dated Date/Coupon/Maturity	CUSIP	Ticker	Shares	Average Cost/Share	Original Cost	Market Price	Market Value	Unreal G/L on Cost	Percentage
Exchange-Traded Fund - Bond									- ei ceittage
ISHARES CORE U.S. AGGREGATE	464287226	AGG	19,401.00	98.65	1,913,908.65	97.31	1,887,911.31	(25,997.34) 5.27
ISHARES INTERMEDIATE-TERM CO	464288638	IGIB	982.00	61.01	59,911.82	49.87	48,972.34	(10,939.48	0.14
ISHARES INTERMEDIATE-TERM CO	464288638	IGIB	1,113.00	61.13	68,037.69	49.87	55,505.31	(12,532.38	0.16
ISHARES INTERMEDIATE-TERM CO	464288638	IGIB	631.00	56.69	35,771.39	49.87	31,467.97	(4,303.42) 0.09
ISHARES INTERMEDIATE-TERM CO	464288638	IGIB	2,405.00	60.31	145,045.55	49.87	119,937.35	(25,108.20) 0.33
ISHARES INTERMEDIATE-TERM CO	464288638	IGIB	633.00	56.99	36,074.67	49.87	31,567.71	(4,506.96) 0.09
ISHARES INTERMEDIATE-TERM CO	464288638	IGIB	2,734.00	57.68	157,699.85	49.87	136,344.58	(21,355.27) 0.38
ISHARES INTERMEDIATE-TERM CO	464288638	IGIB	7,130.00	50.33	358,852.90	49.87	355,573.10	(3,279.80) 0.99
Security Type Sub-Total			35,029.00		2,775,302.52	446.40	2,667,279.67	(108,022.85) 7.45
Exchange-Traded Fund - Equity									
INVESCO S&P 500 EQUAL WEIGHT ETF	46137V357	RSP	4,620.00	140.55	649,341.00	146.60	677,292.00	27,951.00	1.89
INVESCO S&P 500 EQUAL WEIGHT ETF	46137V357	RSP	2,515.00	138.29	347,799.10	146.60	368,699.00	20,899.90	1.04
INVESCO S&P 500 EQUAL WEIGHT ETF	46137V357	RSP	2,437.00	155.89	379,903.45	146.60	357,264.20	(22,639.25) 1.00
NVESCO S&P 500 EQUAL WEIGHT ETF	46137V357	RSP	3,264.00	156.88	512,055.99	146.60	478,502.40	(33,553.59) 1.34
ISHARES CORE S&P MIDCAP ETF	464287507	IJH	2,662.00	276.40	735,776.80	259.34	690,363.08	(45,413.72) 1.93
ISHARES CORE S&P MIDCAP ETF	464287507	IJH	751.00	234.30	175,958.55	259.34	194,764.34	18,805.79	0.54
ISHARES CORE S&P MIDCAP ETF	464287507	IJH	616.00	239.53	147,549.62	259.34	159,753.44	12,203.82	0.45
ISHARES CORE S&P SMALL-CAP E	464287804	IJR	1,256.00	107.25	134,705.87	102.39	128,601.84	(6,104.03) 0.36
ISHARES CORE S&P SMALL-CAP E	464287804	IJR	1,798.00	95.51	171,725.90	102.39	184,097.22	12,371.32	0.51
ISHARES CORE S&P SMALL-CAP E	464287804	IJR	886.00	106.82	94,641.99	102.39	90,717.54	(3,924.45) 0.25
ISHARES CORE S&P SMALL-CAP E	464287804	IJR	1,836.00	94.10	172,767.23	102.39	187,988.04	15,220.81	0.52
ISHARES CORE S&P SMALL-CAP E	464287804	IJR	3,250.00	117.36	381,419.68	102.39	332,767.50	(48,652.18) 0.93
ISHARES CORE S&P SMALL-CAP E	464287804	IJR	1,233.00	106.97	131,893.89	102.39	126,246.87	(5,647.02) 0.35
VANGUARD FTSE DEVELOPED MARKETS ETF	921943858	VEA	2,614.00	37.17	97,162.38	44.17	115,460.38	18,298.00	0.32
VANGUARD FTSE DEVELOPED MARKETS ETF	921943858	VEA	2,211.00	42.18	93,259.98	44.17	97,659.87	4,399.89	0.27
VANGUARD FTSE DEVELOPED MARKETS ETF	921943858	VEA	9,189.00	39.68	364,619.52	44.17	405,878.13	41,258.61	1.13
VANGUARD FTSE DEVELOPED MARKETS ETF	921943858	VEA	15,623.00	42.95	670,998.48	44.17	690,067.91	19,069.43	1.93
VANGUARD FTSE DEVELOPED MARKETS ETF	921943858	VEA	5,980.00	49.91	298,458.21	44.17	264,136.60	(34,321.61) 0.74
VANGUARD FTSE DEVELOPED MARKETS ETF	921943858	VEA	6,915.00	38.86	268,716.90	44.17	305,435.55	36,718.65	0.85

PFM Asset Management LLC

Account Page 3

Detail of Securities Held & Market Analytics

For the Month Ending February 28, 2023

Security Type/Description				Average	Original	Market	Market	Unreal G/L	
Dated Date/Coupon/Maturity	CUSIP	Ticker	Shares	Cost/Share	Cost	Price	Value		Percentage
Exchange-Traded Fund - Equity									
ANGUARD FTSE DEVELOPED MARKETS ETF	921943858	VEA	3,112.00	49.33	153,513.09	44.17	137,457.04	(16,056.05) 0.3
ANGUARD TOTAL INTL STOCK	921909768	VXUS	6,883.00	65.37	449,941.71	53.81	370,374.23	(79,567.48) 1.0
ANGUARD TOTAL INTL STOCK	921909768	VXUS	580.00	56.01	32,485.80	53.81	31,209.80	(1,276.00) 0.0
ANGUARD TOTAL INTL STOCK	921909768	VXUS	18,935.00	47.87	906,414.66	53.81	1,018,892.35	112,477.69	2.8
ANGUARD TOTAL INTL STOCK	921909768	VXUS	2,875.00	51.82	148,982.21	53.81	154,703.75	5,721.54	0.
ANGUARD TOTAL INTL STOCK	921909768	VXUS	8,570.00	52.51	450,010.70	53.81	461,151.70	11,141.00	1.
ANGUARD TOTAL INTL STOCK	921909768	VXUS	1,714.00	53.54	91,767.56	53.81	92,230.34	462.78	0.2
ANGUARD TOTAL INTL STOCK	921909768	VXUS	21,287.00	52.12	1,109,478.44	53.81	1,145,453.47	35,975.03	3.2
ANGUARD TOTAL INTL STOCK	921909768	VXUS	632.00	64.35	40,669.20	53.81	34,007.92	(6,661.28) 0.0
ANGUARD TOTAL STOCK MKT ETF	922908769	VTI	4,931.00	195.76	965,292.56	199.52	983,833.12	18,540.56	2.7
ANGUARD TOTAL STOCK MKT ETF	922908769	VTI	1,551.00	226.21	350,851.40	199.52	309,455.52	(41,395.88) 0.8
ANGUARD TOTAL STOCK MKT ETF	922908769	VTI	26,984.00	169.04	4,561,375.36	199.52	5,383,847.68	822,472.32	15.0
ANGUARD TOTAL STOCK MKT ETF	922908769	VTI	433.00	233.92	101,287.36	199.52	86,392.16	(14,895.20) 0.2
ANGUARD TOTAL STOCK MKT ETF	922908769	VTI	983.00	191.49	188,234.67	199.52	196,128.16	7,893.49	0.5
ecurity Type Sub-Total			169,126.00		15,379,059.26	3,716.03	16,260,833.15	881,773.89	45.3
Money Market Mutual Fund									
						1.00	278,562.72	0.00	0.7
FIRST AMERICAN GOVERNMENT OBLIGATION	31846V567	FGZXX	278,562.72	1.00	278,562.72	1.00	2/0,302.72	0.00	011
FIRST AMERICAN GOVERNMENT OBLIGATION	31846V567	FGZXX	278,562.72	1.00	2/8,302.72	1.00	2/0,302.72	0.00	
Z	31846V567	FGZXX	278,562.72 278,562.72	1.00	278,562.72 278,562.72	1.00 1.00	278,562.72	0.00	
Z	31846V567	FGZXX		1.00					
Z Gecurity Type Sub-Total Mutual Fund - Bond	31846V567 057071870	FGZXX BCOIX		1.00					0.7
Z Security Type Sub-Total Mutual Fund - Bond AIRD CORE PLUS BOND - INST			278,562.72		278,562.72	1.00	278,562.72	0.00	0. 7
Z Security Type Sub-Total Mutual Fund - Bond AIRD CORE PLUS BOND - INST BH LIMITED DURATION I	057071870	BCOIX	278,562.72 419,232.28	11.13	278,562.72 4,667,529.87	1.00 9.90	278,562.72 4,150,399.55	0.00 (517,130.32	0.7) 11 3.
Z ecurity Type Sub-Total Mutual Fund - Bond AIRD CORE PLUS BOND - INST BH LIMITED DURATION I OUBLELINE CORE FIXED INCOME I	057071870 05528X851	BCOIX BBBIX	278,562.72 419,232.28 107,110.10	11.13 10.00	278,562.72 4,667,529.87 1,071,126.27	1.00 9.90 10.04	278,562.72 4,150,399.55 1,075,385.41	0.00 (517,130.32 4,259.14	0.7) 11 3) 5.
Z Gecurity Type Sub-Total Mutual Fund - Bond BAIRD CORE PLUS BOND - INST BBH LIMITED DURATION I DOUBLELINE CORE FIXED INCOME I MAINSTAY MACKAY HIGH YIELD CORP BD R6 PACIFIC FUNDS FLOATING RATE INCOME	057071870 05528X851 258620301	BCOIX BBBIX DBLFX	278,562.72 419,232.28 107,110.10 198,480.44	11.13 10.00 10.59	278,562.72 4,667,529.87 1,071,126.27 2,102,868.88	1.00 9.90 10.04 9.26	278,562.72 4,150,399.55 1,075,385.41 1,837,928.89	0.00 (517,130.32 4,259.14 (264,939.99	0.7) 11.! 3.() 5.:) 0.8
Z Security Type Sub-Total	057071870 05528X851 258620301 56063N881	BCOIX BBBIX DBLFX MHYSX	278,562.72 419,232.28 107,110.10 198,480.44 60,388.84	11.13 10.00 10.59 5.61	278,562.72 4,667,529.87 1,071,126.27 2,102,868.88 339,025.23	1.00 9.90 10.04 9.26 4.94	278,562.72 4,150,399.55 1,075,385.41 1,837,928.89 298,320.87	0.00 (517,130.32 4,259.14 (264,939.99 (40,704.36	0.7) 11.5 3.0) 5.1) 0.8) 0.0

PFM Asset Management LLC

Account Page 4

Detail of Securities Held & Market Analytics

For the Month Ending February 28, 2023

Security Type/Description Dated Date/Coupon/Maturity	CUSIP	Ticker	Shares	Average Cost/Share	Original Cost	Market Price	Market Value	Unreal G/L on Cost	Percentage
Security Type Sub-Total			1,283,321.21		14,373,725.78	63.86	12,555,211.80	(1,818,513.98)	35.0
Mutual Fund - Equity									
HARDING LOEVNER INTERNATIONAL EQUITY POR	412295107	HLMIX	27,260.23	27.58	751,954.90	24.52	668,420.82	(83,534.08) 1.8
HRTFRD SCHR EM MRKT EQ-SDR	41665H789	SEMTX	21,806.78	19.29	420,684.42	14.88	324,484.86	(96,199.56) 0.9
JENSEN QUALITY GROWTH-Y	476313408	JENYX	33,855.64	51.41	1,740,587.34	53.96	1,826,850.44	86,263.10	5.1
JOHCM INTERNATIONAL SELECT I	46653M849	JOHIX	15,756.43	27.17	428,171.05	21.04	331,515.30	(96,655.75) 0.9
MFS EMERGING MARKETS DEBT R6	552746364	MEDHX	0.01	11.25	0.09	11.54	0.09	0.00	0.0
VANGUARD TOTAL STOCK MARKET INDEX	922908801	VITSX	0.00	75.00	0.03	97.22	0.04	0.01	0.0
Security Type Sub-Total			98,679.09		3,341,397.83	223.16	3,151,271.55	(190,126.28)	8.8
Separate Account									
ATEL PRIVATE DEBT PARTNERS II	ATEL00020	SA407	49,980.00	1.00	49,980.00	101.47	50,712.87	732.87	0.1
ATEL PRIVATE DEBT PARTNERS II	ATEL00020	SA407	45,325.00	1.00	45,325.00	101.47	45,989.61	664.61	0.1
ATEL PRIVATE DEBT PARTNERS II	ATEL00020	SA407	34,300.00	1.00	34,300.00	101.47	34,802.95	502.95	0.1
ATEL PRIVATE DEBT PARTNERS II	ATEL00020	SA407	24,500.00	1.00	24,500.00	101.47	24,859.25	359.25	0.0
ATEL PRIVATE DEBT PARTNERS II	ATEL00020	SA407	30,625.00	1.00	30,625.00	101.47	31,074.06	449.06	0.0
ATEL PRIVATE DEBT PARTNERS II	ATEL00020	SA407	21,070.00	1.00	21,070.00	101.47	21,378.95	308.95	0.0
ATEL PRIVATE DEBT PARTNERS II	ATEL00020	SA407	49,000.00	1.00	49,000.00	101.47	49,718.50	718.50	0.1
ATEL PRIVATE DEBT PARTNERS II	ATEL00020	SA407	12,074.46	1.00	12,074.46	101.47	12,251.51	177.05	0.0
ATEL PRIVATE DEBT PARTNERS II	ATEL00020	SA407	49,000.00	1.00	49,000.00	101.47	49,718.49	718.49	0.1
ATEL PRIVATE DEBT PARTNERS II	ATEL00020	SA407	45,325.00	1.00	45,325.00	101.47	45,989.61	664.61	0.1
ATEL PRIVATE DEBT PARTNERS II	ATEL00020	SA407	22,050.00	1.00	22,050.00	101.47	22,373.32	323.32	0.0
NB SECONDARY OPPORTUNITIES V OFFSHORE	NBSOFV008	SA426	68,756.25	1.00	68,756.25	131.59	90,474.86	21,718.61	0.2
NB SECONDARY OPPORTUNITIES V OFFSHORE	NBSOFV008	SA426	191,676.07	1.00	191,676.07	131.59	252,222.38	60,546.31	0.7
NB SECONDARY OPPORTUNITIES V OFFSHORE	NBSOFV008	SA426	130,837.59	1.00	130,837.59	131.59	172,166.35	41,328.76	0.4

Detail of Securities Held & Market Analytics

For the Month Ending February 28, 2023

SUNLINE EMPLOYEES RETIRE	EMENT NON-B	ARGAIN -							
Security Type/Description Dated Date/Coupon/Maturity	CUSIP	Ticker	Shares	Average Cost/Share	Original Cost	Market Price	Market Value	Unreal G/L on Cost	Percentage
Managed Account Sub-Total			2,639,237.39)	36,922,567.48	5,961.34	35,816,891.60	(1,105,675.88	8) 100.00
Securities Sub-Total			\$2,639,237.39)	\$36,922,567.48	\$5,961.34	\$35,816,891.60	(\$1,105,675.8	8) 100.00%
Accrued Interest							\$0.00		
							+		

Total Investments

\$35,816,891.60

SunLine Transit Agency

CONSENT CALENDAR

DATE: April 26, 2023

RECEIVE & FILE

- TO: Finance/Audit Committee Board of Directors
- RE: Ridership Report for March 2023

Summary:

Mon	thly Ridership		Monthly Variance			
	Mar-23	Mar-22	Net	Percent		
Fixed Route	234,896	213,938	20,958	9.8%		
SolVan	1,817	1,621	196	12.1%		
SunRide	1,045	419	626	59.9%		
Taxi Voucher*	245	245	0	0%		
SunDial	9,809	9,349	460	4.9%		
Total	247,812	225,572	22,240	9.9%		

*Taxi Voucher rides are included for the system total; however, they are not NTD reportable.

Yearly Ridership						
Fiscal Year 2023 2,003,655						
Fiscal Year 2022	1,682,483					
Ridership Increase 321,172						

Fiscal year to date system ridership is up by 321,172 rides or 19.1% increase compared to the previous fiscal year. The baseline of the attached COVID-19 Recovery chart is calendar year 2020, this allows a comparison of three (3) years.

Recommendation:

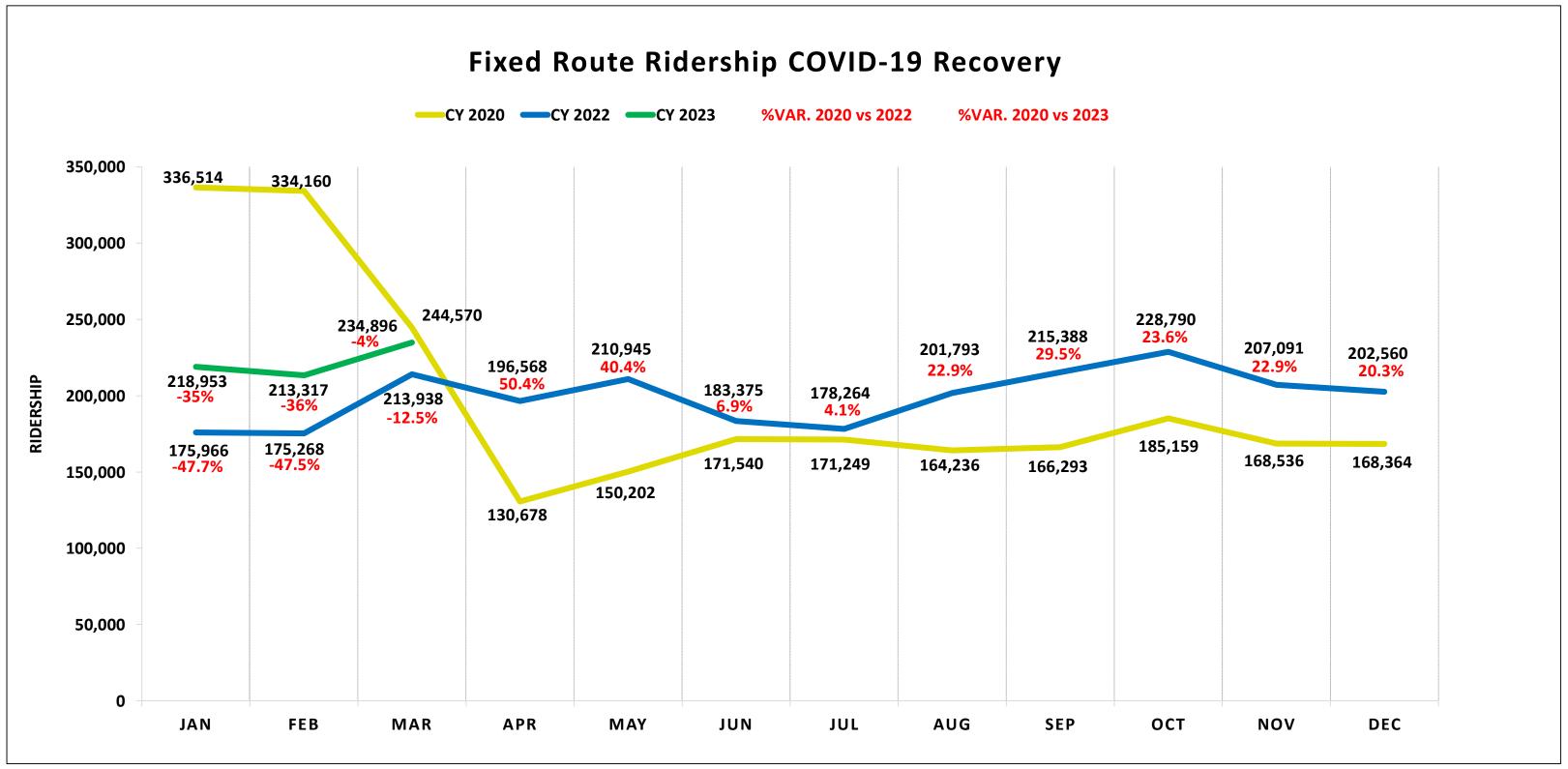
Receive and file.



SunLine Transit Agency Monthly Ridership Report March 2023

				FY 2023	FY 2022	Month	ly KPI				
	Fixed Route	Mar 2023	Mar 2022	YTD	YTD	Passengers/ Rev. Hours	Passengers/ Rev. Miles	Bil	kes	Wheel	chairs
								Monthly	FYTD	Monthly	FYTD
Route 1	Coachella - Hwy 111 - Palm Springs	92,748	84,771	781,829	651,087	16.0	1.0	3,727	33,927	697	6,590
Route 2	Desert Hot Springs - Palm Springs - Cathedral City	61,775	53,655	503,835	431,781	19.8	1.5	2,124	19,238	541	4,855
Route 3	Desert Hot Springs - Desert Edge	6,212	6,203	52,556	44,128	14.0	0.8	138	1,187	47	709
Route 4	Westfield Palm Desert - Palm Springs	19,311	18,219	156,797	138,279	10.1	0.7	826	6,261	90	921
Route 5	Desert Hot Springs - CSUSB - Palm Desert	2,447	1,870	16,578	8,500	7.8	0.3	72	528	7	50
Route 6	Coachella - Fred Waring - Westfield Palm Desert	10,388	8,691	74,651	56,175	7.5	0.5	311	2,588	63	417
Route 7	Bermuda Dunes - Indian Wells - La Quinta	7,286	6,174	53,084	48,070	12.1	0.8	252	1,989	17	328
Route 8	North Indio - Coachella -Thermal/Mecca	15,575	13,561	125,204	94,067	9.5	0.6	447	3,723	61	558
Route 9	North Shore - Mecca - Oasis	7,893	8,366	58,246	48,450	6.9	0.3	62	477	24	183
Route 10	Indio - CSUSB - San Bernardino - Metrolink	2,633	2,881	20,530	14,226	13.4	0.2	36	215	12	51
Route 200 SB	Palm Springs High School AM Tripper	204	391	2,276	2,552	27.8	1.6	-	12	-	1
Route 400 SB	Raymond Cree / Palm Springs HS Tripper	140	205	819	1,354	9.6	0.5	-	-	-	1
Route 401 SB	Palm Canyon / Stevens AM Tripper	-	-	-	206	-	-	-	-	-	-
Route 402 NB	Palm Canyon / Stevens AM Tripper	25	63	203	382	3.1	0.2	-	-	-	2
Route 403 NB	Vista Chino /Sunrise PM Tripper	74	174	481	984	13.7	0.5	-	8	-	-
Route 500 SB	Westfield Palm Desert PM Tripper	297	392	2,031	1,991	36.7	2.4	52	63	-	3
Route 501 NB	Palm Desert High School AM Tripper	-	-	-	95	-	-	-	5	-	-
Route 700 SB/NB	Harris / Washington - Calle Madrid / Ave Vallejo AM Tripper	307	452	2,534	2,962	19.2	1.2	-	71	-	1
Route 701 SB/NB	Harris / Washington - Calle Madrid / Ave Vallejo PM Tripper	693	1,297	5,398	7,067	39.6	2.6	5	31	-	3
Route 800 NB	Shadow Hills High School AM Tripper	1,308	909	8,913	14,236	63.2	3.1	1	4	-	-
Route 801 SB	Jackson / 44th PM Tripper	2,632	2,630	16,241	16,581	114.8	6.8	-	122	-	4
Route 802 SB	Hwy 111 / Golf Center Pkwy PM Tripper	627	889	4,855	2,895	34.7	1.8	-	25	-	8
Route 803 NB	Shadow Hills High School AM Tripper	2,321	2,145	13,991	3,150	119	6	-	1	-	-
	Fixed Route Total	234,896	213,938	1,901,052	1,589,218	13.9	0.9	8,053	70,475	1,559	14,685
SolVan		1,817	1,621	14,652	12,356			,	,		
SunRide		1,045	419	5,687	3,741						
Taxi Voucher		245	245	2,184	2,430						
SunDial		9,809	9,349	80,080	74,738	1.9	0.1				
Caribia	System Total	247,812	225,572	2,003,655	1,682,483	10.6	0.7			•	
	Cycloni rolai	Mar-23		2,000,000	1,002,100	1010	0.17			•	
	Weekdays:		23								
	Saturdays:		4								
	Sundays:		4								
	Total Days:		31								

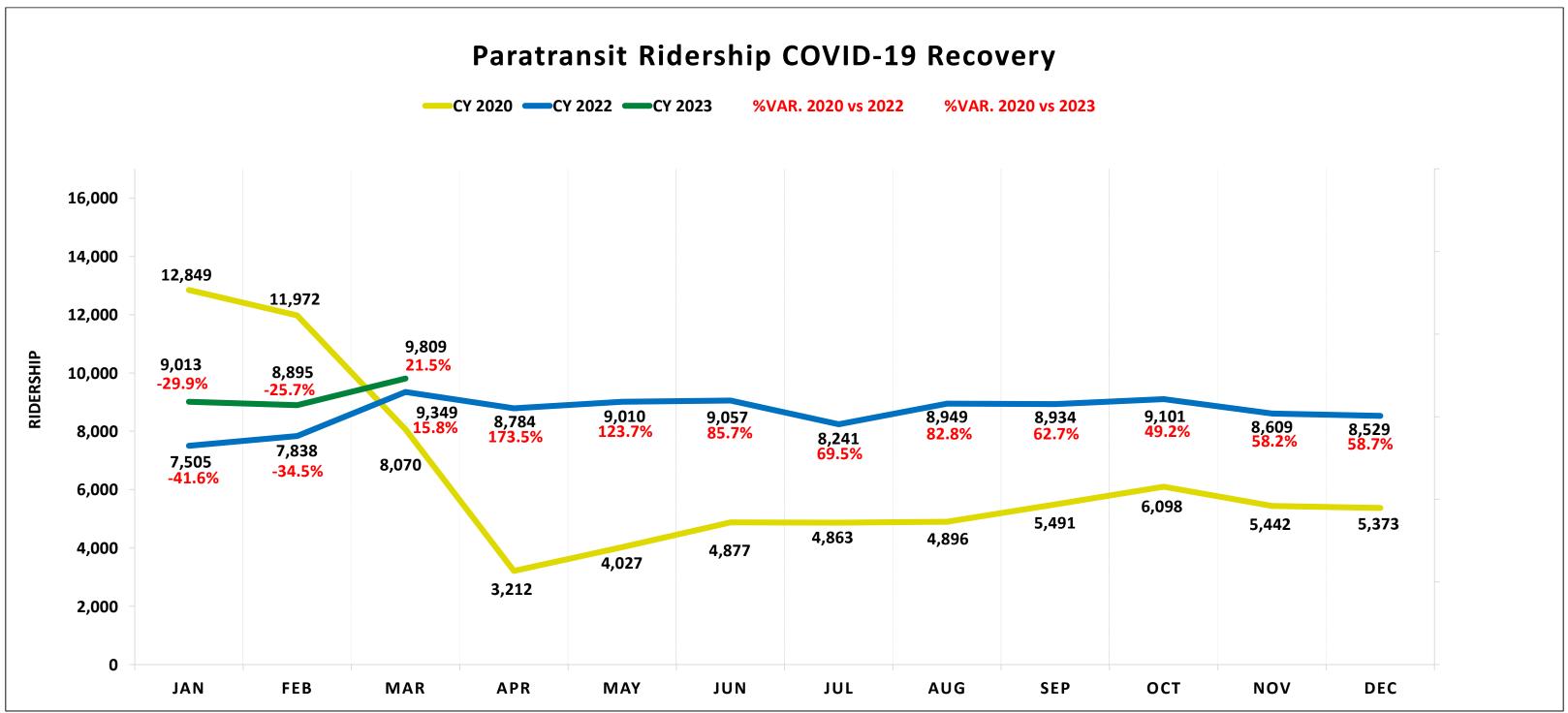
On Sunday, May 2, 2021, SunLine resumed fare collection. Haul Pass Programs returned, Haul Pass COD contributed with 7,555 rides, CSUSB with 1726 rides. Mobile Ticketing contributed with 39,974 rides, the total for March 2023 includes 159 paratransit mobile tickets.



The COVID-19 pandemic caused a major national and global disruption with closures of businesses, schools and entertainment venues due to the implementation of national and statewide public health policies. Variances are in red close to their corresponding ridership number. 2022 and 2023 are referring to the baseline of 2020. CY 2021 has been removed to reflect the two (2) most recent years in recovery. CY 2020 will remain on the chart since it is the baseline needed to compare ridership recovery for CY 2022 & CY 2023.

Ridership:

FY 2022 Actual = 2,303,785 FY 2023 SRTP Predicted = 2,506,993



Beginning January 2022, instead of comparing the ridership to the 2019 pre COVID levels, we will be moving forward with comparing from 2020 and 2022. Variances are in red close to their corresponding ridership number. 2022 and 2023 are referring to the baseline of 2020. January 2020 and February 2020 show pre-pandemic COVID-19 ridership numbers. CY 2021 has been removed to reflect the two (2) most recent years in recovery. CY 2020 will remain on the chart since it is the baseline needed to compare ridership recovery for CY 2022 & CY 2023.

SunLine Transit Agency

CONSENT CALENDAR

DATE: April 26, 2023

RECEIVE & FILE

- TO: Finance/Audit Committee Board of Directors
- RE: SunDial Operational Notes for March 2023

Summary:

The attached report summarizes SunDial's operation for the month of March 2023. This report identifies that for the month of March, the on-time performance for SunDial did meet the internal service goal of 85% which is comparable to the fixed route service goal. The on-time performance for the month of March was 85.4%.

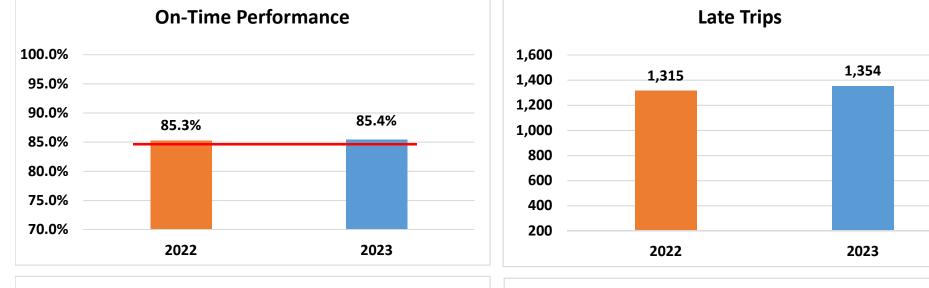
Fiscal-year-to-date, SunDial has maintained an on-time performance of 87.6%. Total vehicle miles for March 2023 increased by 3,114 compared to March 2022. Total trips for the month of March were 9,290. When compared to March 2022, this is an increase of 369 trips or 4.1%.

Total passengers for the month of March were 9,809. When compared to March 2022, this is a increase of 460 passengers or 4.9%. Mobility device boardings for March 2023 increased by 303 or 24% compared to March 2022. Field Supervisors performed 52 onboard inspections and 55 safety evaluations which included pre-trip inspections and trailing evaluations.

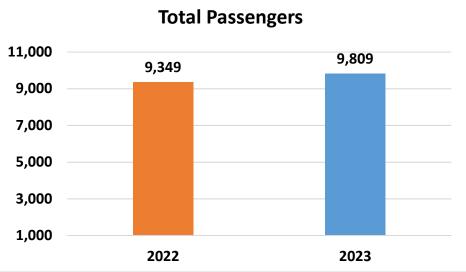
Recommendation:

Receive and file.

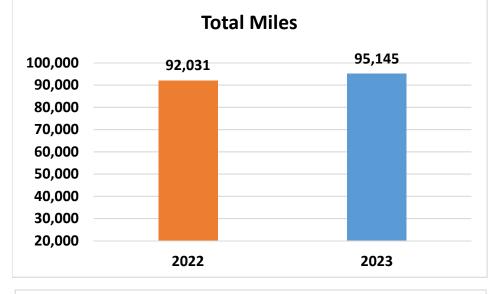
SunDial Operational Charts March 2022 vs. March 2023



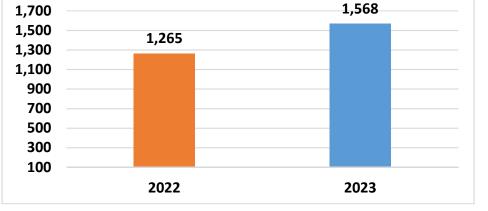


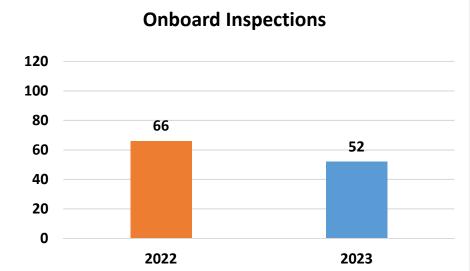


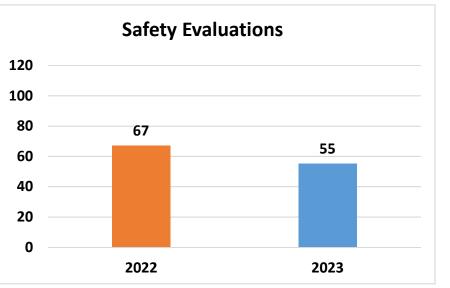
SunDial Operational Charts March 2022 vs. March 2023



Mobility Device Boardings







SunLine Transit Agency

CONSENT CALENDAR

DATE: April 26, 2023

RECEIVE & FILE

- TO: Finance/Audit Committee Board of Directors
- RE: Metrics for March 2023

Summary:

The metrics packet includes data highlighting on-time performance, early departures, late departures, late cancellations, operator absences, fixed route customer complaints, paratransit customer complaints, advertising revenue and system performance. SunRide performance includes system-wide, trip booking method and geo-fence metrics for Desert Hot Springs/Desert Edge, Palm Desert, Coachella, Mecca/North Shore, Indio, Cathedral City and Palm Springs. Included in this packet is ridership data for the mobile ticketing usage of the Token Transit application and the Haul Pass programs with the various High Schools in the Coachella Valley, College of the Desert (COD) and California State University San Bernardino (CSUSB) Palm Desert Campus.

<u>SunRide</u>

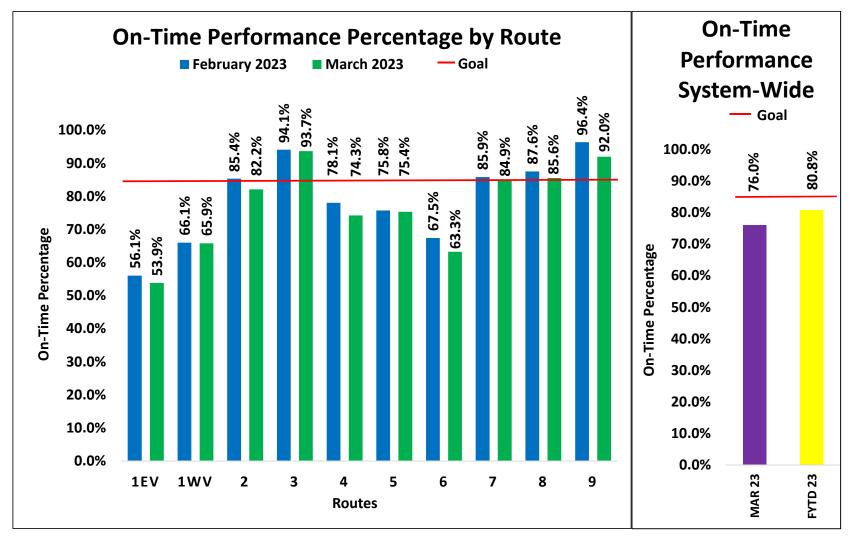
- Four (4) of the seven (7) geo-fences had their best month to date in March.
 - Desert Hot Springs with 204 trips by 242 passengers, up 14%.
 - o Palm Desert had 353 trips by 367 passengers, up 41%.
 - Indio had 104 trips by 106 passengers, up 53%.
 - Palm Springs had 163 trips by 175 passengers, up 94%.
- SunRide system-wide also had its best month to date with 972 trips by 1,045 passengers, up 34%.
- Palm Desert remains strong with 250 rides by 264 passengers, its best month to date.
- The geo-fence boundaries for Cathedral City will be expanded based on failed searches in an effort to grow this zone.

Fixed Route

- Fixed route's on-time performance had a decrease of 3.4% from February 2023 to March 2023. Multiple routes experienced heavy delays due to weather conditions and road closures.
- For the month of March 2023, the Agency did not meet its service standard goal of 85%. Routes 1, 2, 4, 5 and 6 did not meet their on-time performance for the month. All routes were impacted due to construction, weather conditions, traffic, shortage of operators.
 - Route 1 1WV experienced road construction in Rancho Mirage and Indian Wells. 1EV experienced traffic delays due to the tennis tournament. Staff has observed running times for the route and will adjust with the upcoming May service change.
 - Routes 2 & 4 Wash closures at Gene Autry Trl. and Vista Chino.
 - Route 6 Experienced traffic delays due to the tennis tournament. Staff has observed running times for the route and will adjust with the upcoming May service change.
- Early departures decreased by 1% compared to the previous month. This is attributed to the supervisors interacting with operators with early departures in the field.
- Late departures for March 2023 had a decrease of 0.5% when compared to the previous month.
- Route 5 continues to experience high traffic delays exiting Desert Hot Springs near the I-10 freeway and evening traffic delays at Palm Dr. going northbound.
- For the month of March 2023, 21% of SunLine's fixed route operator workforce was absent when compared to March 2022 at 17%.
- Workforce for March 2023 was at a total of 133 operators when compared to March 2022 at 154 operators.
- The High School Haul Pass ridership for March 2023 is the highest ridership month since the inception of the program in August 2021, with 23,936 rides.

Recommendation:

Receive and file.

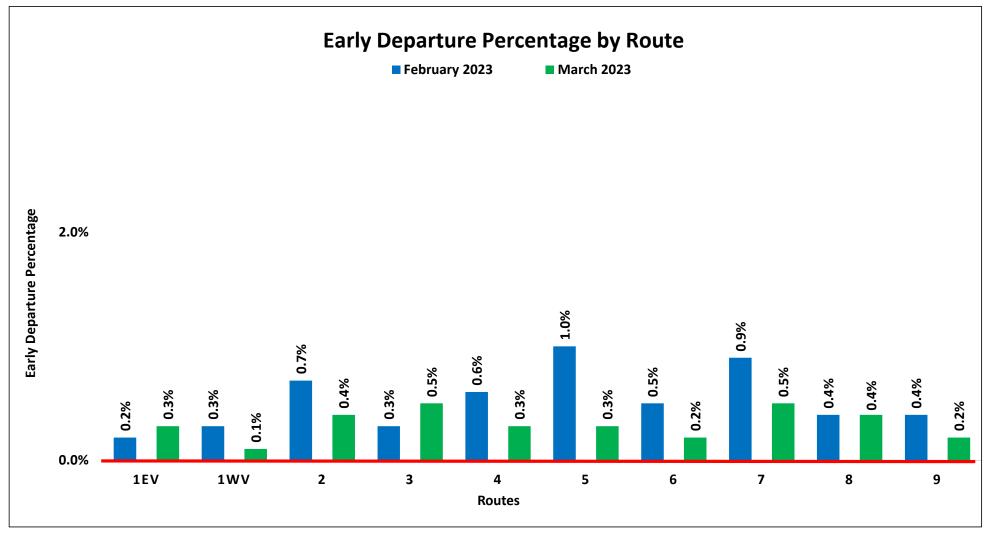


On-Time: When a trip departs a time point within a range of zero (0) minutes early to five (5) minutes late.

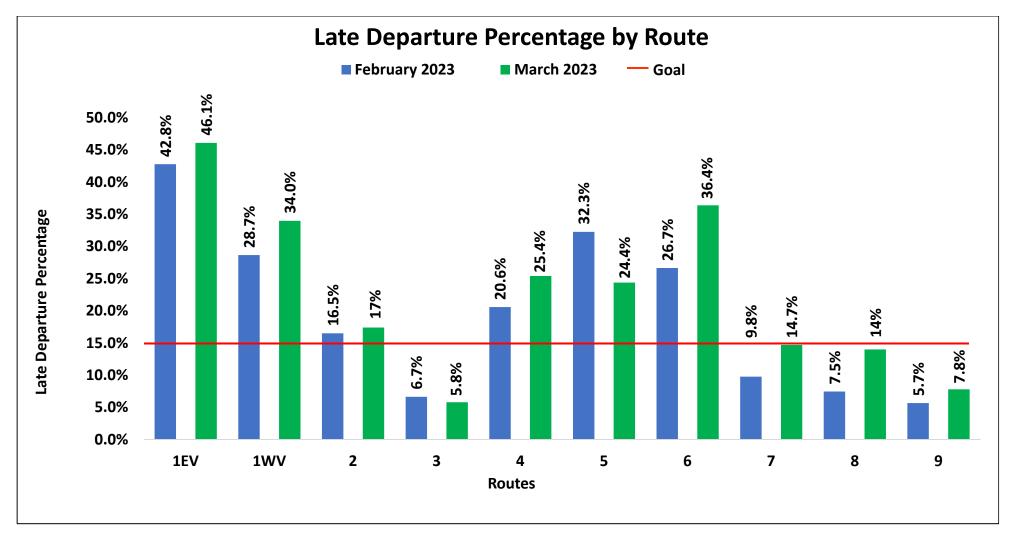
Goal: Minimum target for On-Time Performance is 85%.

Note: For the month of March 2023, the Agency's on-time performance was at 72.6% when compared to March 2022 at 82.5%. This is a decrease of 9.9%.

Multiple routes experienced heavy delays due to weather conditions and road closures.



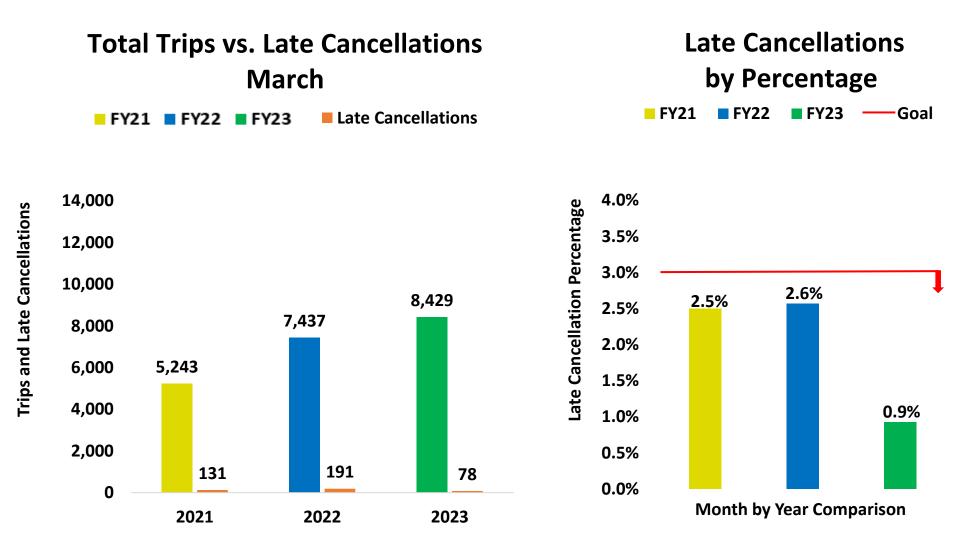
Early Departure: When a bus leaves a time point ahead of the scheduled departure time. Goal: To reduce early departures to 0%.



Late Departure: When a bus leaves a time point after the scheduled departure time and the route is running late with a departure greater than five (5) minutes.

Goal: To ensure late departures remain below 15%.

Note: For the month of March 2023, we did not meet the Agency's overall goal of 85% due to road closures/detours caused by construction, weather conditions, traffic, shortage of operators.

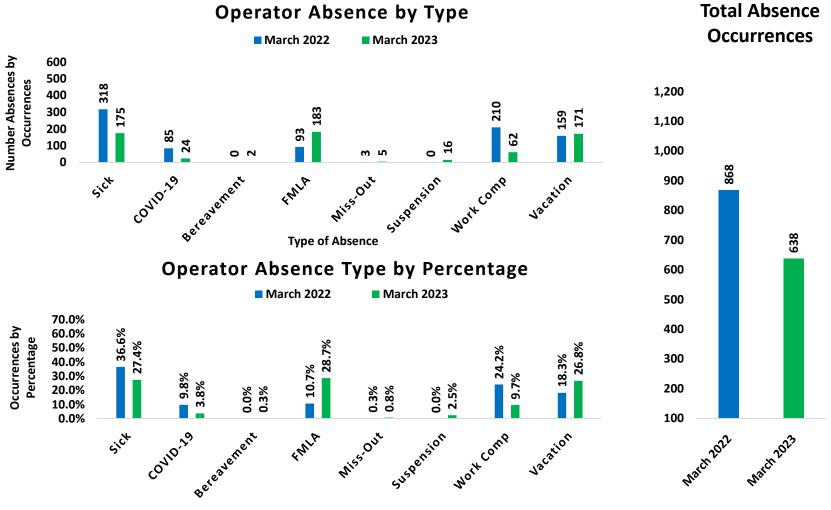


Trip: A one-way trip booked by the rider. A round trip is counted as two (2) trips.

Late Cancellation: A trip for which a rider cancels two (2) hours or less before the scheduled pick-up time.

Goal for Late Cancellations: 3% or below.

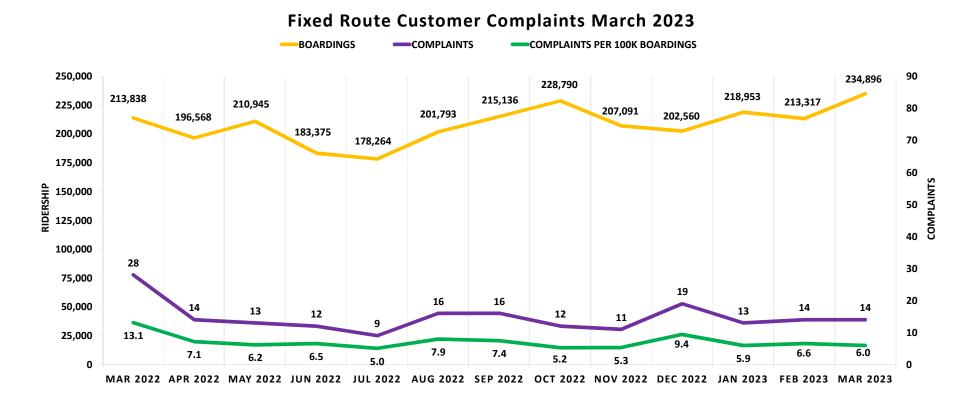
Total Trips: Total one-way trips completed.



Type of Absence

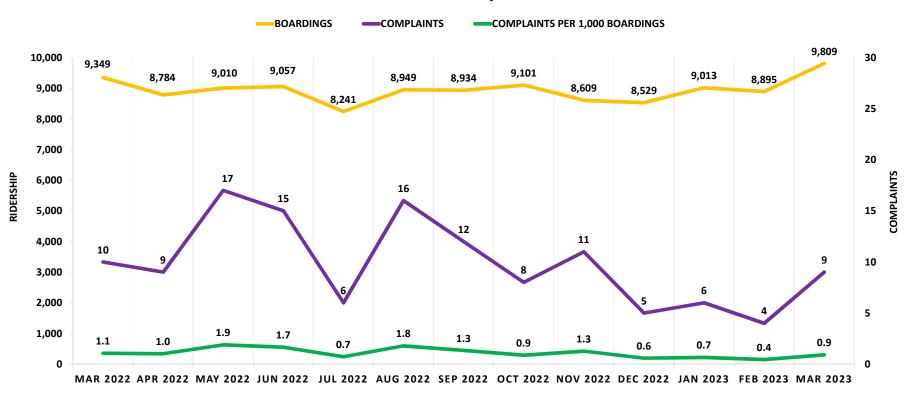
This chart includes unplanned/unscheduled and COVID-19 absences for Fixed Route drivers.

For the month of March 2022, 17% of SunLine's fixed route operator workforce was absent when compared to March 2023 at 21%. Workforce for March 2022 was at a total of 154 operators when compared to March 2023 at 13 operators.



This chart represents the number of boardings and total valid complaints, as well as the number of valid complaints per 100,000 boardings for the fixed route system.

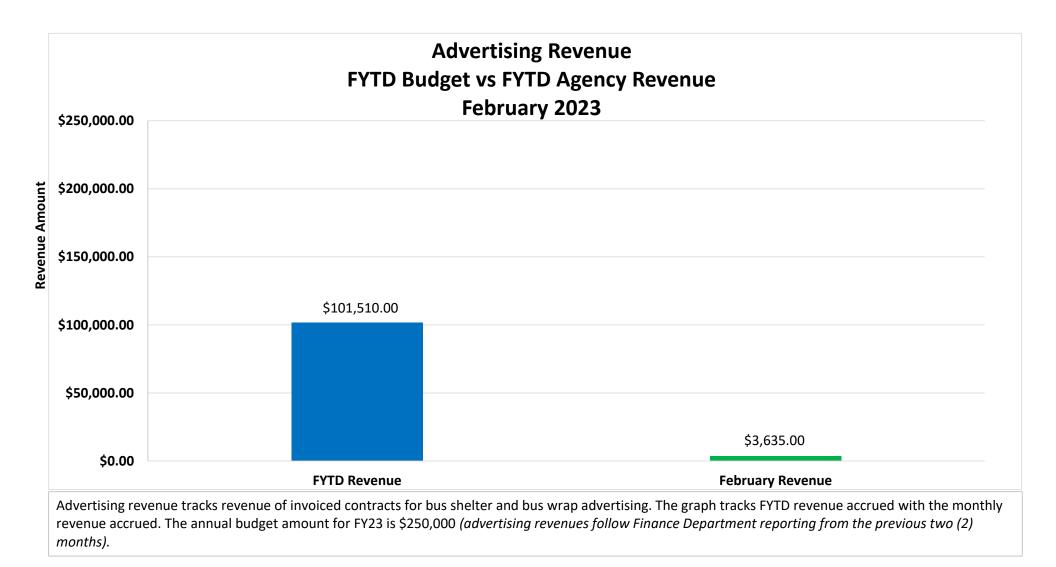
For the month of March, 99.99% of our total boardings did not receive a complaint.



Paratransit Customer Complaints March 2023

This chart represents the total number of boardings and valid complaints, as well as the number of valid complaints per 1,000 boardings for the paratansit service.

For the month of March, 99.91% of our total boardings did not receive a complaint.



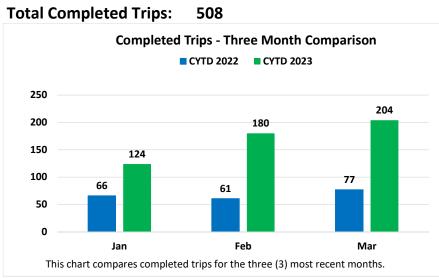
SunRide System-Wide Metrics CYTD 2023

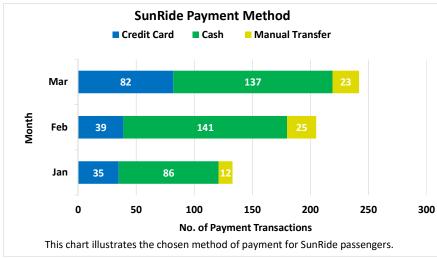
Total Completed Trips: 2,311 **Total Number of Passengers: 2,498 Completed Rides - Three Month Comparison Trips by Zone CYTD 2023** CYTD 2021 CYTD 2022 CYTD 2023 39 2% 1200 293 276 962 Cathedral City 1000 13% 12% Coachella 800 727 Desert Hot Springs 508 Indio 622 22% 600 Mecca/North Shore Palm Desert 846 395 Palm Springs 400 36% 310 305 224 **10%** 178 125 200 5% 56 19 0 Jan Feb Mar This pie chart illustrates the number and percentage of trips completed by each This chart compares completed trips for the current month compared to the previous geo-fence zone for the calender year to date (CYTD) 2023. three (3) months. SunRide Payment Method **Trip Booking Method CYTD 2023** App Call-In Credit Card Cash Manual Transfer Card 1200 1000 244 800 1,150 1,264 46% 232 600 51% 157 400 718 495 465 200 0 Jan Feb Mar This pie chart illustrates the chosen method of payment for SunRide passengers by This chart illustrates rider trip booking methods for the three (3) most recent number and percentage of riders for calendar year to date (CYTD) 2023. months.



Percentage of Trips System-wide as Ridesharing: 11%

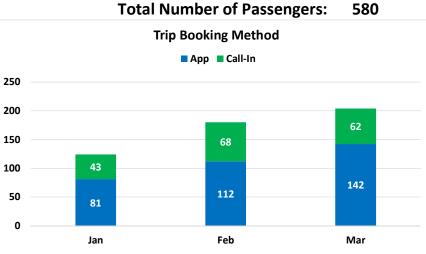
Desert Hot Springs/Desert Edge Geo-Fence Metrics CYTD 2023



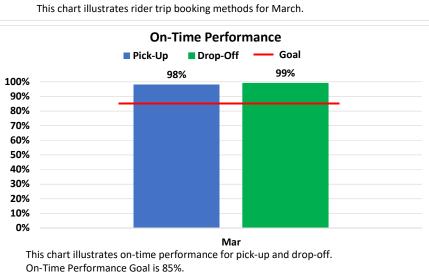




Percentage of Trips as Ridesharing: 11%



580



Customer Satisfaction Rating Avg. rider trip rating 4.9 Goal: 4.5



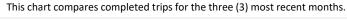
Page 55 of 83

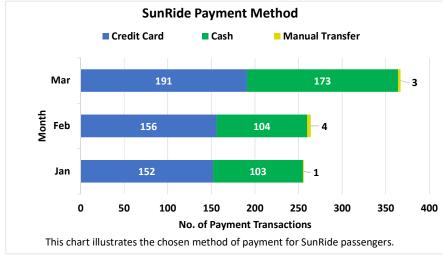
Palm Desert Geo-Fence Metrics CYTD 2023

Completed Trips - Three Month Comparison CYTD 2023 CYTD2022 400 353 350 300 250 243 250 200 153 150 100 73 51 50 0 Jan Feb Mar

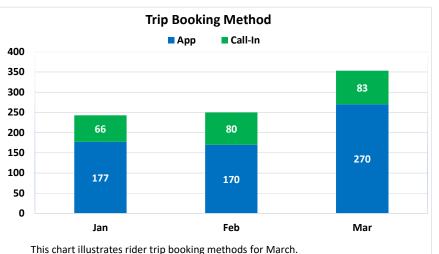
846

Total Completed Trips:





Total Number of Passengers: 887



On-Time Performance Pick-Up Drop-Off — Goal 99% 96% 100% 90% 80% 70% 60% 50% 40% 30% 20% 10% 0% Mar This chart illustrates on-time performance for pick-up and drop-off. On-Time Performance Goal is 85%.

æ

Percentage of Trips as Ridesharing: 36%

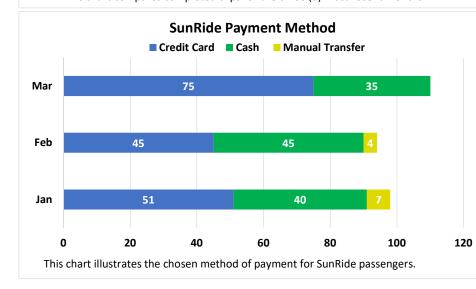
Customer Satisfaction Rating Avg. rider trip rating: 5.0 Goal: 4.5



Coachella Geo-Fence Metrics CYTD 2023

Completed Trips - Three Month Comparison CYTD 2022 CYTD 2023 200 172 180 160 137 132 140 120 97 91 88 100 80 60 40 20 0 Mar Jan Feb This chart compares completed trips for the three (3) most recent months.

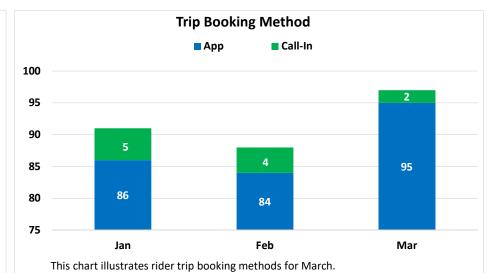
Total Completed Trips: 276





Percentage of Trips as Ridesharing: 12%

Total Number of Passengers: 302



On-Time Performance Pick-Up Drop-Off ---- Goal 100% 97% 100% 90% 80% 70% 60% 50% 40% 30% 20% 10% 0% Mar This chart illustrates on-time performance for pick-up and drop-off. On-Time Performance Goal is 85%.

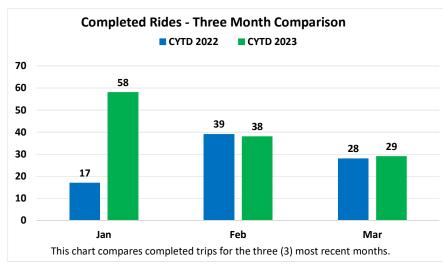
Customer Satisfaction Rating Avg. rider trip rating: 4.9 Goal: 4.5

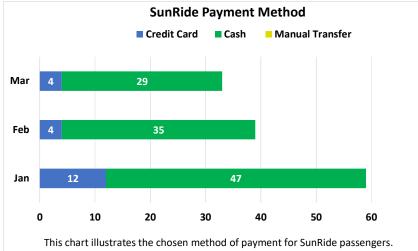


Mecca/North Shore Geo-Fence Metrics CYTD 2023

Total Completed Trips: 125

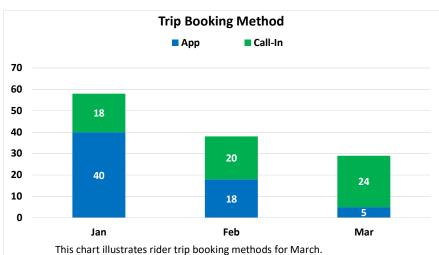


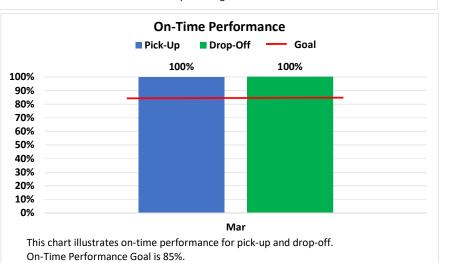






Percentage of Trips as Ridesharing: Zero (0) percent





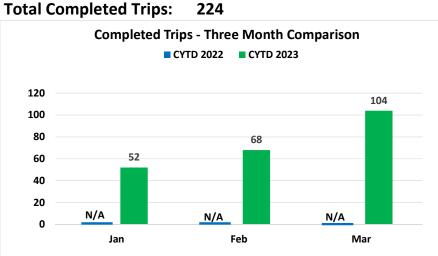
Customer Satisfaction Rating Avg. rider trip rating: 5.0 Goal: 4.5



70

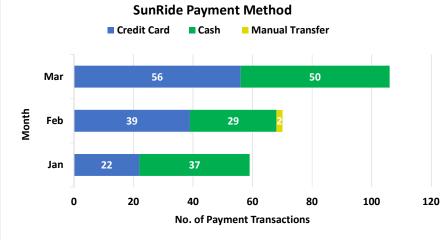
Indio Geo-Fence Metrics CYTD 2023

Total Number of Passengers: 235



224

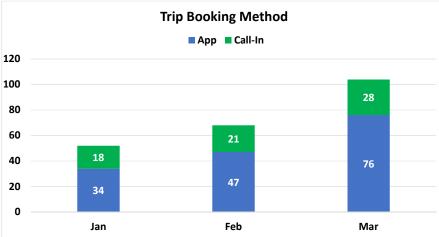
This chart compares completed trips for the three (3) most recent months.



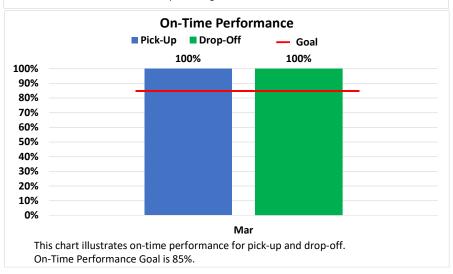
This chart illustrates the chosen method of payment for SunRide passengers.



Percentage of Trips as Ridesharing: Eight (8) percent



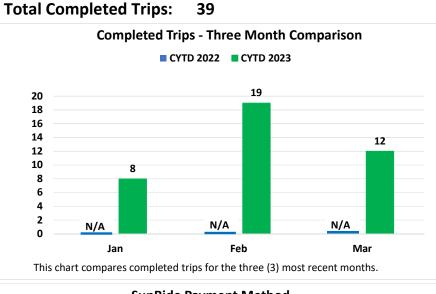
This chart illustrates rider trip booking methods for March.

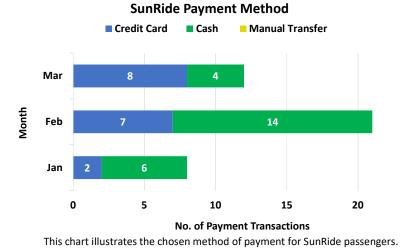


Customer Satisfaction Rating Avg. rider trip rating 5.0 Goal: 4.5

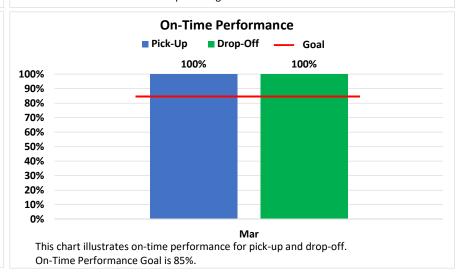


Cathedral City Geo-Fence Metrics CYTD 2023





Trip Booking Method App Call-In 20 18 16 14 13 12 10 8 3 6 4 6 5 2 0 Feb Jan Mar This chart illustrates rider trip booking methods for March.





Percentage of Trips as Ridesharing: Zero (0) percent

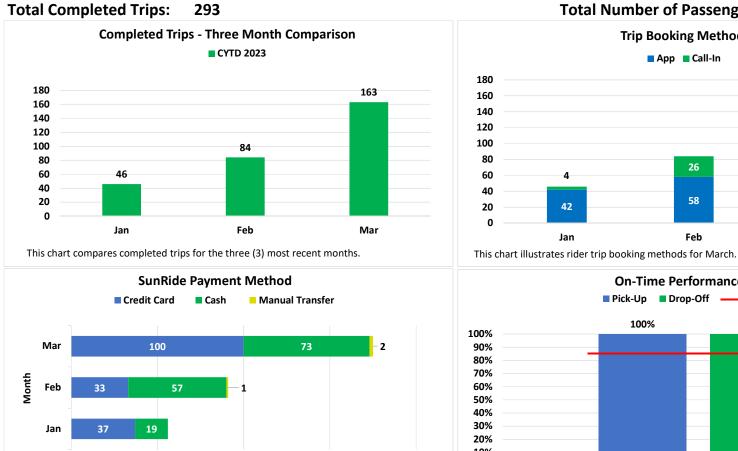
Customer Satisfaction Rating Avg. rider trip rating 5.0 Goal: 4.5



Total Number of Passengers: 41

25

Palm Springs Geo-Fence Metrics CYTD 2023



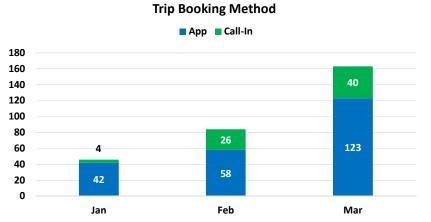
100

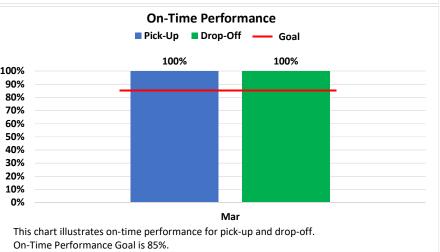
No. of Payment Transactions

This chart illustrates the chosen method of payment for SunRide passengers.

150

Total Number of Passengers: 322







0

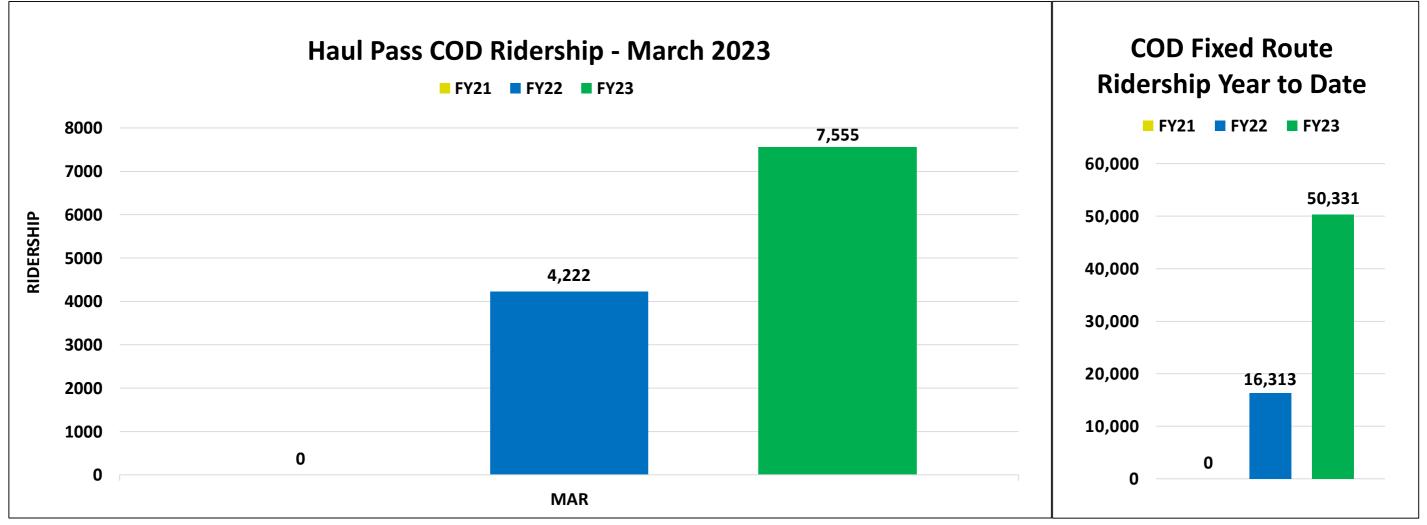
Percentage of Trips as Ridesharing: 7%

50

Customer Satisfaction Rating Avg. rider trip rating 5.0 Goal: 4.5



200

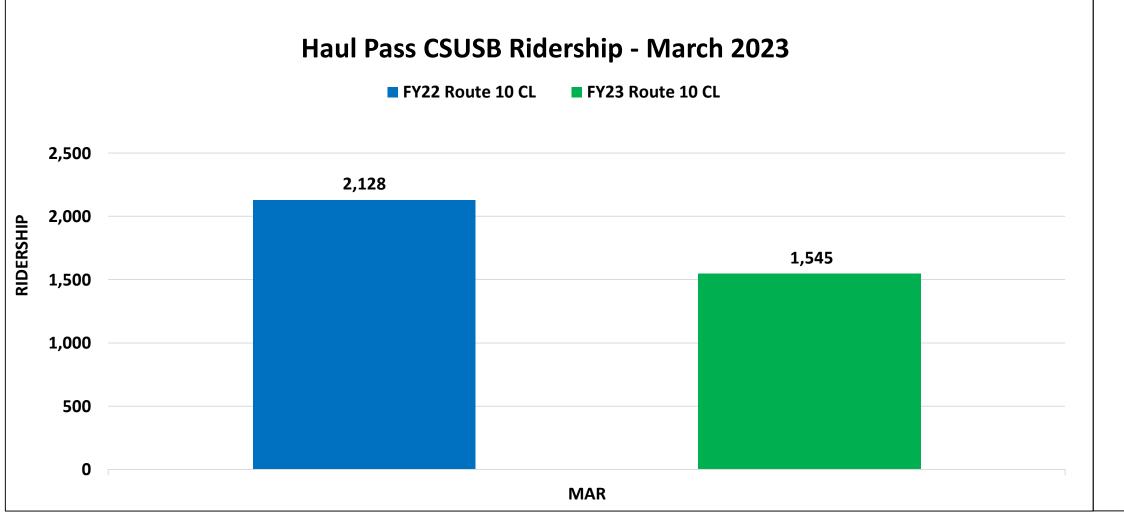


The Haul Pass program was introduced in August 2018.

This chart represents monthly ridership on the Haul Pass COD.

Haul Pass COD contributed with 7,555 rides from 330 unique riders.

March 2021 has zero (0) ridership data due to SunLine not collecting fares until May 2021.

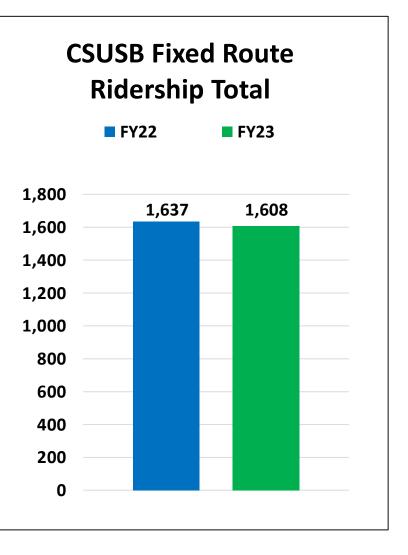


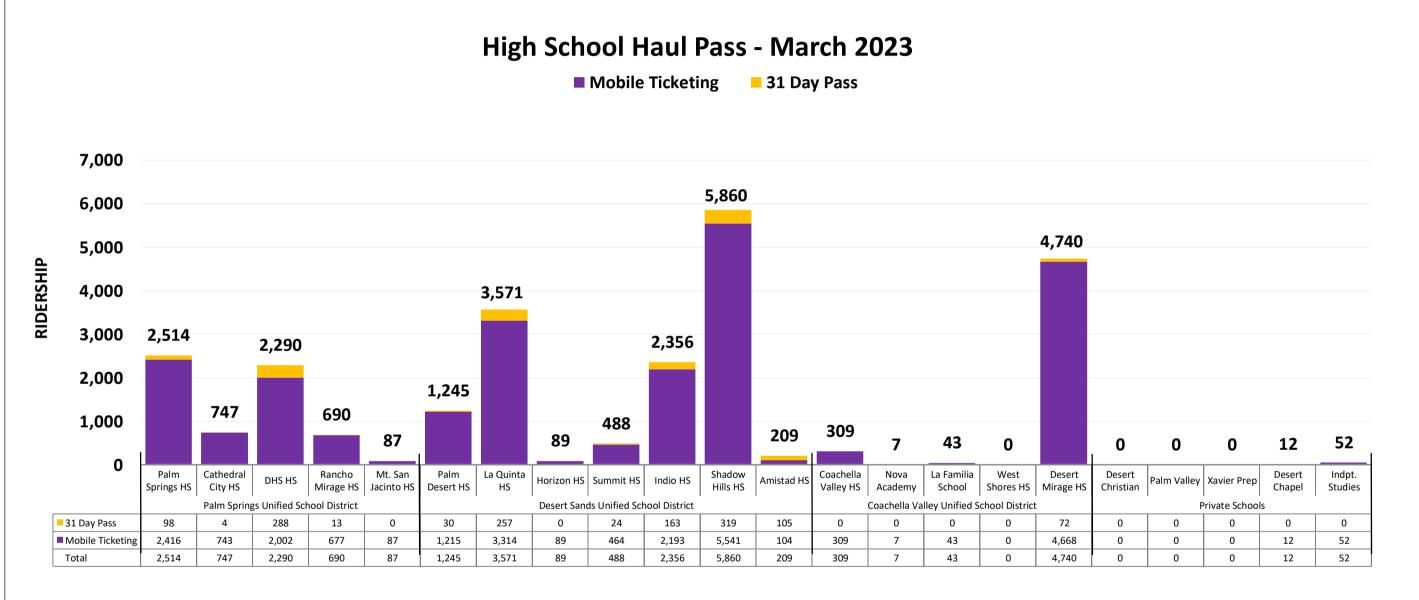
The Haul Pass CSUSB program was introduced in September 2019.

This chart represents monthly ridership on the Haul Pass CSUSB.

CSUSB contributed 1726 rides from 212 unique users. From that total 1545 rides were used on Route 10, and 181 rides on the fixed route system. In May 2021, SunLine resumed fare collection.

Ridership decreased due to students on Spring Break from March 27 - March 30.

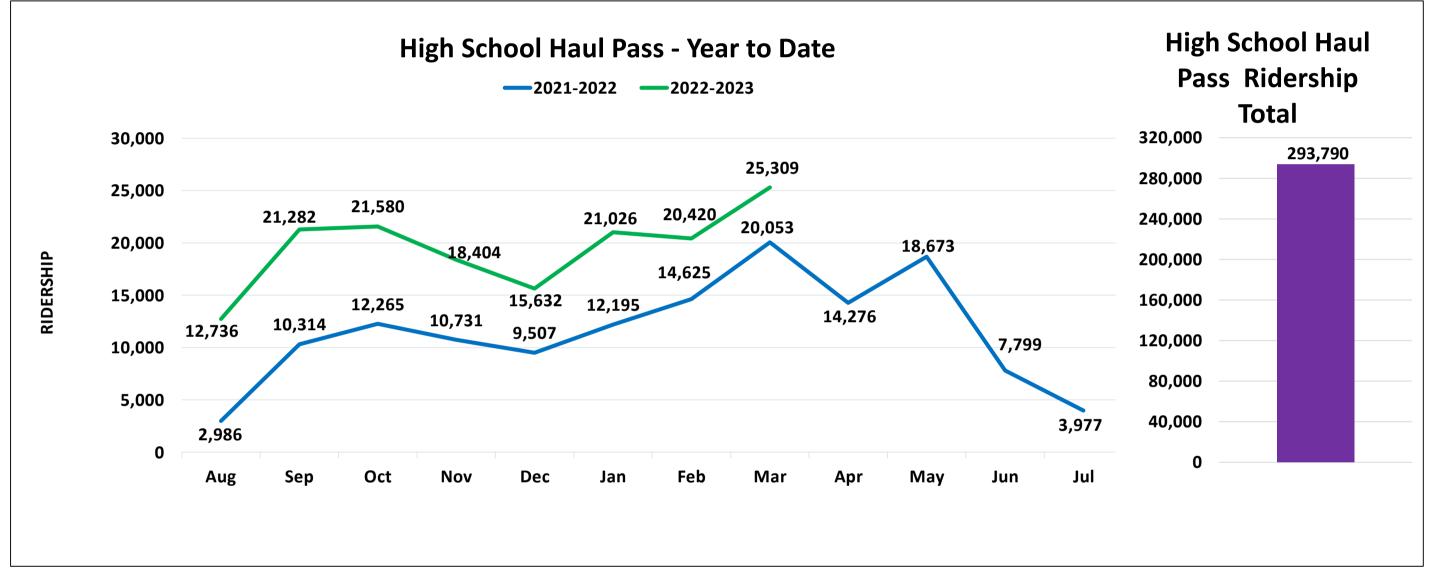




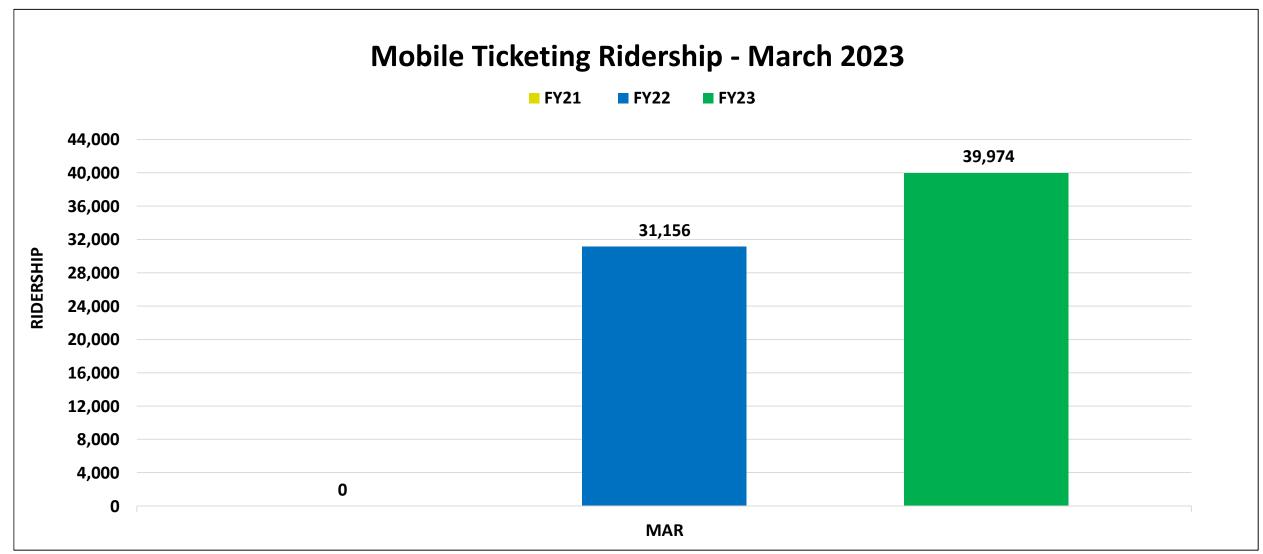
The High School Haul Pass program was introduced in August 2021.

This chart represents monthly ridership by school for the High School Haul Pass.

The total active users as of March 2023 are 3,366 using the High School Haul Pass.



The High School Haul Pass program was introduced in August 2021. This chart represents monthly ridership comparison for the High School Haul Pass. Ridership is at its highest since commencement of the program in August 2021.



This chart represents all monthly mobile ticketing usage based on the Token Transit app data.

The total for March 2023 includes 159 paratransit mobile tickets. A total of 2,215 unique users used mobile ticketing in the month of March 2023. March 2021 has zero (0) ticket usage due to SunLine not collecting fares until May 2021.

SunLine Transit Agency

CONSENT CALENDAR

DATE: April 26, 2023

RECEIVE & FILE

- TO: Finance/Audit Committee Board of Directors
- RE: Quarterly Capital Projects Update for 1st Quarter Calendar Year 2023

Summary:

The capital projects update summarizes the quarterly status of the large capital projects that are active. For the first quarter of calendar year 2023, there are 19 large projects in progress. During the first quarter, projects had some impacts such as long lead time on vehicle deliveries and equipment accessibility due to the COVID-19 pandemic following similar trends nationwide. Any substantial impacts will be reported to the Board of Directors.

Recommendation:

Receive and file.

New Projects Update						
Project Title	Brief Description	Current Status	Funding			
Refurbishment of 12 CNG Buses	Refurbishment of 12 CNG buses to extend their useful life. This will allow time to obtain zero emission replacement buses.	Notice to Proceed is expected to be released by mid-April. Upon the release of the notification, staff will deliver the first bus for rehab.	\$4,430,850			
Purchase Stops/Zones Compressed Natural Gas Truck	Purchase of three (3) support trucks to replace the current vehicles that have met their useful life.	Procurement will release bids in the second quarter of 2023.	\$209,949			
Two (2) Micro Transit Vehicles	Purchase two (2) micro transit Chrysler Voyager vehicles that are ADA accessible.	Procurement is processing the Purchase Requisition.	\$155,762			
Purchase Administrative Vehicles	Purchase of two (2) Ford Explorers.	Due to inventory shortages, Procurement staff will release bids once hybrid vehicles become available.	\$119,970			

Projects Update							
Project Title	Brief Description	Current Status	Funding				
Five (5) Hydrogen Buses & On-Site Hydrogen Fueling Station	This project deployed five (5) new 40-foot fuel cell electric buses along with the upgrade of SunLine's existing hydrogen refueling station with a new electrolyzer.	All five (5) buses and fueling station are in service. The fueling station is being used by staff to fuel SunLine's fleet. The project team is working to finalize an amendment that will clarify the timeline for the site acceptance test, warranty period, and allocation of funds.	\$15,571,561				

Project Title	Brief Description	Current Status	Funding
Purchase Five (5) New Flyer Fuel Cell Buses (SCAQMD Airshed Project)	This project is for the purchase of five (5) 40-foot fuel cell fixed route buses that will replace CNG buses.	Project team is working with the funder to add one (1) additional bus at no cost to SunLine. Staff is working on the data collection phase for the five (5) buses that are in service.	\$6,794,635
Liquid Hydrogen Station Project	The new liquid hydrogen station will include liquid storage, compression equipment, gaseous storage and dispensing, providing both additional capacity and resiliency for the existing fueling infrastructure. The new station will be capable of dispensing fuel at 350 and 700 bar.	In coordination with technical support consultant and contractor, the project team is reviewing and developing the engineering drawings.	\$5,161,250
Center of Excellence Facility	This project is for the construction of a facility to serve as a training center and maintenance bay for the zero emission vehicles.	The Procurement team is in process of securing bids for the project.	\$3,097,654
Land Acquisition	Land acquisition of approximately 5.87 acres, located north of SunLine's Division I in Thousand Palms. This property will position the Agency to provide improved operational choices for its customers and support the Agency's zero emission technology expansion.	Escrow closed. Project team is working on closing the project.	\$2,100,000
Coachella Hub	This project is in conjunction with a grant awarded to SunLine as part of the Affordable Housing Sustainability Community Grant. SunLine, along with the City of Coachella, will construct sustainable transportation infrastructure to provide transportation related amenities.	Bids were released during the first quarter of 2023 and staff will review bids in April of 2023.	\$1,813,500

Project Title	Brief Description	Current Status	Funding
Radio Replacement for Fixed Route Buses - Phase I	This project will allow the replacement of the current radio system from analog to cellular services that will improve the day-to-day operational communications of SunLine's Transportation department.	The technical consultant is working on revising the scope of work. Upon the completion of the scope of work, staff will begin to work on bidding documents and are expected to be released in the second quarter of 2023.	\$997,500
Purchase of MCI Commuter Bus	This project will allow the purchase of one (1) additional MCI bus to meet the needs of the Agency.	The vehicle has been delivered and is in service. The project team will begin to close this project once the barrier door has been installed. Installation is expected to be completed the end of April 2023.	\$950,000
SoCalGas/Hydrogen Demonstration Project	SunLine, in partnership with the Southern California Gas Company, will install, test, monitor, and demonstrate a Steam Methane Reformer (SMR) in various operating conditions at SunLine's Thousand Palms facility.	Commissioning phase and equipment integration is anticipated to be completed in the second quarter of 2023.	\$600,000
Fleet Management Information System (FMIS)	Purchase asset management tool for the Maintenance Department.	Agreement for the software has been executed. Kick-off meeting was held and team is working with vendor to launch the software.	\$499,487
Operations Facility IT Equipment	The project focuses on the purchase of information technology equipment such as servers, switches and battery backup systems for the new Operations Facility.	Information technology equipment has been delivered and installed. Final project closeout documentation is in progress.	\$230,291

Project Title	Brief Description	Current Status	Funding
Purchase of Five (5) Replacement Zero Emission Relief Cars	This project will allow the purchase of five (5) replacement Chevy Bolt 2022 cars and charging infrastructure.	All five (5) vehicles have been delivered and four (4) are in service. The remaining vehicle is being equipped for road supervisor use and is expected to be in service by mid-April of 2023.	\$224,187
Purchase Shop Service CNG Vehicle	This project is for the purchase of a shop service vehicle to support the Maintenance and Transportation departments.	Project team is working on executing the agreement with the vendor. Due to the lead time in manufacturing and CNG upfit, the vehicle is expected to be delivered by the end of the fourth quarter of 2023.	\$159,400
Surveillance Camera Addition and Replacement	This project will allow the procurement and installation of new surveillance cameras to be installed at SunLine's Thousand Palms and Indio facilities.	Staff is working on the development of the scope of work. Upon completion, Procurement team will issue an invitation for bids in the second quarter of 2023.	\$109,582
H2Ride	This project will support the make ready costs for the demonstration of four (4) 22-foot hydrogen fuel cell vehicles.	Technical training was completed by staff. All four (4) vehicles are expected to be delivered during the second quarter of 2023.	\$99,000

SunLine Transit Agency

CONSENT CALENDAR

DATE: April 26, 2023

RECEIVE & FILE

- TO: Finance/Audit Committee Board of Directors
- RE: Board Member Attendance for March 2023

Summary:

The attached report summarizes the Board of Directors' attendance for fiscal year to date March 2023.

Recommendation:

Receive and file.

FY 22/23		Board Member Matrix Attendance												
	Jul	Aug	Sep	Oct	Nov	Dec	Jan	Feb	Mar	Apr	Мау	Jun	Total Meetings	Total Attended
Desert Hot Springs	Х		Х	Х		Х	Х	Х	Х				10	7
Palm Desert	Х		Х	Х		Х	Х	Х	Х				10	7
Palm Springs	Х		Х	Х			Х	Х	Х				10	6
Cathedral City	Х		Х	Х		Х	Х	Х	Х				10	7
Rancho Mirage	Х		Х			Х	Х	Х	Х				10	6
Indian Wells	Х		Х	Х			Х	Х	Х				10	6
La Quinta	Х		Х	Х		Х	Х	Х	Х				10	7
Indio	Х		Х	Х		Х	Х	Х	Х				10	7
Coachella	Х			Х		Х	Х	Х	Х				10	6
County of Riverside	Х		Х	Х		Х	Х	Х					10	6

X - ATTENDED (Primary/Alternate)

DARK –

SunLine Transit Agency

DATE:	April 26, 2023	ACTION
то:	Finance/Audit Committee Board of Directors	
FROM:	Luis Garcia, Controller/Assistant Chief Financial Officer	
RE:	Resolution No. 0803 to Obtain Low Carbon Transit Operation Program Funding	ons

Recommendation

Recommend that the Board of Directors approve Resolution No. 0803, which grants authorization to the Interim CEO/General Manager to execute the certifications and assurances, Authorized Agent Form, and required documentation to obtain the Low Carbon Transit Operations Program (LCTOP) FY 2022-2023 funding.

Background

SunLine's various funding agencies require a resolution from the Board of Directors authorizing the Interim CEO/General Manager to act on behalf of the Agency in completing the necessary paperwork to obtain program funds.

The State Legislature approved SB 862, which establishes long-term funding programs from the Greenhouse Gas Reduction Fund for Transit, Affordable Housing, and Sustainable Communities Program. Five percent of these funds are appropriated by the State Controller and administered by Caltrans to the LCTOP. The LCTOP provides funding allocations based on criteria included in the Public Utilities Code, which are based on population and farebox revenue. SunLine will be submitting for an appropriated funding award of \$1,300,000, which can be utilized to reduce greenhouse gas emissions and improve mobility with a priority on serving disadvantaged communities.

The award will be utilized to allow the Agency to continue the current Haul Pass program which funds free public transportation for local high school students in the Coachella Valley. This additional funding will allow time for the SunLine team to work with local cities and schools to create a long-term plan so the program can become self-sustaining and provide this beneficial service to the community in the future.

Financial Impact

The total financial impact of \$1,300,000 will provide funding for the Agency's Haul Pass program for an estimated three (3) years. The funding will be budgeted in the Agency's F24 budget and will continue to be programmed on a yearly basis.

Attachment:

• Item 9a – Resolution No. 0803

RESOLUTION NO. 0803

RESOLUTION AUTHORIZING THE EXECUTION OF THE CERTIFICATIONS AND ASSURANCES, AUTHORIZED AGENT FORM AND REQUIRED DOCUMENTATION FOR THE LOW CARBON TRANSIT OPERATIONS PROGRAM (LCTOP) FOR THE HAUL PASS PROJECT FOR \$1,300,000

WHEREAS, the SunLine Transit Agency is an eligible project sponsor and may receive state funding from the Low Carbon Transit Operations Program (LCTOP) for transit projects; and

WHEREAS, the statutes related to state-funded transit projects require a local or regional implementing agency to abide by various regulations; and

WHEREAS, Senate Bill 862 (2014) named the Department of Transportation (Department) as the administrative agency for the LCTOP; and

WHEREAS, the Department has developed guidelines for the purpose of administering and distributing LCTOP funds to eligible project sponsors (local agencies); and

WHEREAS, the SunLine Transit Agency wishes to delegate authorization to execute these documents and any amendments thereto to the Interim CEO/General Manager; and

WHEREAS, the SunLine Transit Agency wishes to implement the following LCTOP projects listed above,

NOW, THEREFORE, BE IT RESOLVED by the Board of Directors of SunLine Transit Agency that the fund recipient agrees to comply with all conditions and requirements set forth in the Certification and Assurances and the Authorized Agent documents and applicable statutes, regulations and guidelines for all LCTOP funded transit projects.

NOW THEREFORE, BE IT FURTHER RESOLVED that the Interim CEO/General Manager be authorized to execute all required documents of the LCTOP program and any Amendments thereto with the California Department of Transportation.

NOW, THEREFORE, BE IT RESOLVED by the Board of Directors of SunLine Transit Agency that it hereby authorizes the submittal of the following project nomination and allocation request to the Department in FY2022-2023 LCTOP funds:

Project Name: Haul Pass Amount of LCTOP funds requested: \$1,300,000 Short description of project: This project will fund public transportation for local high school students in the Coachella Valley.

ADOPTED THIS 26th DAY OF APRIL, 2023

ATTEST:

Edith Hernandez Clerk of the Board SunLine Transit Agency Glenn Miller Chairperson of the Board SunLine Transit Agency

APPROVED AS TO FORM:

General Counsel Eric Vail STATE OF CALIFORNIA) COUNTY OF RIVERSIDE SUNLINE TRANSIT AGENCY)

) ss.

I, Edith Hernandez, Clerk of the Board of Directors of SunLine Transit Agency, do hereby certify that Resolution No. _____ was adopted at a regular meeting of the Board of Directors held on the 26th day of April, 2023 by the following vote:

AYES: NOES: **ABSTAIN:** ABSENT:

> EDITH HERNANDEZ CLERK OF THE BOARD

SunLine Transit Agency

DATE:	April 26, 2023	ACTION
то:	Finance/Audit Committee Board of Directors	
FROM:	Luis Garcia, Controller/Assistant Chief Financial Officer	
RE:	Payroll Services	

Recommendation

Recommend that the Board of Directors delegate authority to the Interim CEO/General Manager to negotiate and execute a five (5) year contract including five (5) one-year options with ADP for the purchase and implementation of payroll services, for a total cost not to exceed \$1,101,320, upon approval as to form by General Counsel.

Background

Staff requires the services of a firm to provide and implement payroll services for the Agency. This project requires a firm experienced in payroll services implementation and with proven abilities to carry out this project. SunLine has historically completed all payroll related activities in-house. With the addition of external payroll services, the Agency will be able to reduce staff costs, improve efficiency and provide improved employee services and information.

On January 3, 2023, staff issued Request for Proposals (RFP) 23-047. The RFP was advertised in a newspaper of general circulation and a notice was posted on the Agency's website along with a copy of the RFP document. On February 7, 2023 six (6) proposals were received. Out of the six (6) proposals received, three (3) firms were invited to interviews and software product demonstrations. The firms gave demonstrations that highlighted how each firm would accomplish the migration and demonstrate key benefits of their proposed software. After the demonstrations, the three (3) firms were invited to submit a Best and Final Offer (BAFO) price.

An evaluation committee representing staff from Maintenance, Human Resources, Information Technology, Operations, and Finance departments evaluated the proposals and software offerings in accordance with the criteria listed in the RFP. Upon completion of the review, it was determined that ADP represented the best value for the Agency. The costs in their proposal reflected the analysis of the current software, identifying current business processes, new software implementation, training and configuration to produce the best practices in the industry.

Financial Impact

The financial impact of \$1,101,320 will be funded via operating expenses in FY24 and beyond.

Attachment:

- Item 10a Price Analysis
- Item 10b Solicitation List



ITEM 10 ATTACHMENT A

REQUEST FOR PROPOSAL Payroll Services 23-047

PRICE ANALYSIS

	AD	P 2023 BAFO	Ceri	dian 2023 BAFO	22n	d Century 2023 BAFO
Year 1 with Implementation	\$	108,197.00	\$	270,265.00	\$	130,984.00
Average for Years 2 - 10	\$	110,347.00	\$	117,340.00	\$	105,984.00
				Difference		Delta
Difference between ADP & 22 proposals	\$	(22,787.00)		-21.06%		
Difference between ADP & Ce proposals	\$	(162,068.00)		-149.79%		

There was adequate price competition since six (6) bidders independently contended for the contract that is to be awarded. From the six (6) proposals, three (3) companies were within competitive range and requested to interview and provide demonstrations. Best and Final Offers were requested from all three (3) vendors that provided demonstrations. Award to ADP is based on the highest evaluated proposal score for the evaluation criteria elements; Firm & Engagement Team Experience, Cost, Work Plan Strategy and Communication Plan as well as the lowest initial contract award.

Based upon the results of the evaluation criteria as well as the above pricing information, it is determined that the price submitted ADP by is considered fair and reasonable and represents the best value to the Agency.

Sara Parrish, Contract Administrator 17-Apr-23

Payroll Services Solicitation List – 23-047

ADP Jessica Kinder One ADP Blvd. Roseland, NJ 07068 Jessica.kinder@adp.com

Bay Area Techies, LLC 3486 Moraga Blvd Layfayette, CA 94549 johnny@ba-techies.com

Deltek 2291 Wood Oak Dr Herndon, VA 20171 sourcemanagement@deltek.com

GSA Payroll Services 2300 Main Street Kansas City, MO 64108 KC-Payroll.finance@gsa.gov

SurePayroll 877-954-7873 carol.sheehan@surepayroll.com Jorge.lopez@surepayroll.com

Paycor Sandra Nguyen 714-251-4936 snguyen@paycor.com

Paylocity Stacey Frederiksen 760-403-2517 sfrederiksen@paylocity.com

Paychex Chris Muller Samatha Jean 585-338-4346 cmuller@paychex.com skjean@paychex.com

Ceridian Services, LLC Veronica Stone 3311 E. Old Shakopee Rd Minneapolis, MN 55425 Veronica.stone@ceridian.com 22nd Century Technologies, Inc. Pradeep Singh 8251 Greensboro Dr., Suite 900 McLean, VA 22102 pradeeps@tscti.com

LanceSoft Inc Prashant Arni trishlar@lancesoft.com

Tesseon Erika Warner ewarner@tesseon.com

Insight Accounting Solutions 4439 Reading Rd Cincinnati, OH 45229 fjones@insightaccountingpros.com

Maerly 2659 Townsgate Rd Westlake Village, CA 91361 maria.staudenbaur@maerly.com

OnePayHr - No Bid 9237 E. Via de Ventura Dr. Scottsdale, AZ 85259 steve@onepayhr.com

SunLine Transit Agency

DATE:	April 26, 2023	ACTION
то:	Finance/Audit Committee Board of Directors	
FROM:	Vanessa Mora, Chief Safety Officer	
RE:	Enhanced Security Guard Services	

Recommendation

Staff recommends that the Board of Directors delegate authority to the Interim CEO/General Manager to directly negotiate and execute an amendment to the contract with TruGuard Security. The amendment will provide 24/7 enhanced security services, as needed, through December 2023, in the amount not to exceed \$317,005 upon approval as to form by General Counsel.

Background

In July 2022, under the CEO/General Managers authority, SunLine executed a contract with TruGuard Security to provide enhanced security services for the Thousand Palms campus. This request consisted of providing two (2) armed guards for 12 hours per day. The first posted at the public entrance vehicle gate on the north side of the property and the second at the bus gate on the south end of the campus.

With recent social media threats to the Agency, Agency Personnel, and Board Members, SunLine Transit Agency has taken swift action to increase its security measures at Thousand Palms and Indio campuses by implementing additional enhanced security services. Thousand Palms will be covered for 24 hours per day, seven (7) days a week. Indio will be covered nine (9) hours a day, five (5) days a week.

Financial Impact

The financial impact of \$317,005 will be incurred in the FY23 and FY24 operating budgets. Of the total financial impact, \$81,575 will be paid for from the FY2023 operating budget with the remaining amount of \$235,430 being programmed into the FY2024 operating budget. The \$317,005 financial impact of the agreement represents a \$171,128 increase over previous security services.